## **Epidemiology as a Framework for Large-Scale Mobile Application Accessibility Assessment**

Anne Spencer Ross<sup>1</sup>, Xiaoyi Zhang<sup>1</sup>, James Fogarty<sup>1</sup>, Jacob O. Wobbrock<sup>2</sup>

<sup>1</sup>Computer Science & Engineering, <sup>2</sup>The Information School

DUB Group, University of Washington Seattle, WA 98195 USA

{ansross, xiaoyiz, jfogarty}@cs.washington.edu, wobbrock@uw.edu

#### **ABSTRACT**

Mobile accessibility is often a property considered at the level of a single mobile application (app), but rarely on a larger scale of the entire app "ecosystem," such as all apps in an app store, their companies, developers, and user influences. We present a novel conceptual framework for the accessibility of mobile apps inspired by epidemiology. It considers apps within their ecosystems, over time, and at a population level. Under this metaphor, "inaccessibility" is a set of diseases that can be viewed through an epidemiological lens. Accordingly, our framework puts forth notions like risk and protective factors, prevalence, and health indicators found within a population of apps. This new framing offers terminology, motivation, and techniques to reframe how we approach and measure app accessibility. It establishes how app accessibility can benefit from multi-factor, longitudinal, and population-based analyses. Our epidemiology-inspired conceptual framework is the main contribution of this work, intended to provoke thought and inspire new work enhancing app accessibility at a systemic level. In a preliminary exercising of our framework, we perform an analysis of the prevalence of common determinants or accessibility barriers. We assess the *health* of a stratified sample of 100 popular Android apps using Google's Accessibility Scanner. We find that 100% of apps have at least one of nine accessibility errors and examine which errors are most common. A preliminary analysis of the frequency of co-occurrences of multiple errors in a single app is also presented. We find 72% of apps have five or six errors, suggesting an interaction among different errors or an underlying influence.

#### **CCS Concepts**

 Human-Centered Computing→Accessibility→Accessibility Theory, Concepts and Paradigms

#### Keywords

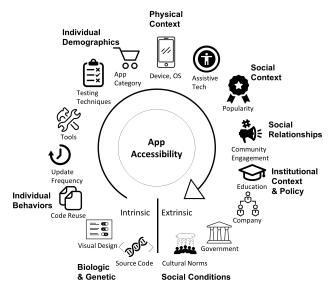
Mobile computing; mobile accessibility; app accessibility; accessibility assessment; conceptual framework; epidemiology.

#### 1. INTRODUCTION

Mobile applications (apps) play increasingly important roles in many aspects of life, including personal finances, communication, community engagement, and transportation. Supporting access to

Permission to make digital or hard copies of all or part of this work for personal or classroom use is granted without fee provided that copies are not made or distributed for profit or commercial advantage and that copies bear this notice and the full citation on the first page. Copyrights for components of this work owned by others than the author(s) must be honored. Abstracting with credit is permitted. To copy otherwise, or republish, to post on servers or to redistribute to lists, requires prior specific permission and/or a fee. Request permissions from permissions@acm.org.

ASSETS '17, October 29-November 1, 2017, Baltimore, MD, USA © 2017 Copyright is held by the owner/author(s). Publication rights licensed to ACM. ACM 978-1-4503-4926-0/17/10...\$15.00 https://doi.org/10.1145/3132525.3132547



**Figure 1.** As a systems science, epidemiology can serve as a metaphor that changes the way we think and work with mobile app accessibility. Here, the concept of a multi-factor ecosystem from epidemiology has been applied to mobile app accessibility. An app's accessibility is a product of many factors ranging from individual and intrinsic to population-level and extrinsic. These factors include: source code and design, behaviors, demographics, physical context, social context and relationships, institutional context and policies, and cultural norms. Accessibility is affected by factors at all levels. Figure inspired by [34].

these impactful technologies for all people is important. Yet, for the approximately 15% of the world population with disabilities [35], many of these apps are inaccessible. Understanding the extent and causes of app inaccessibility is imperative for creating successful solutions. To date, most approaches to understanding and improving app accessibility have focused on specific issues within individual apps, such as developer guidelines [1,4], app scanners [5,19], and compiler warnings [2]. But apps do not exist in isolation. They might come from the same developers or studios, utilize the same libraries or code repositories, mimic the same popular design patterns, or simply be subsequent versions of prior releases. These factors can perpetuate accessibility problems, but the factors are rarely, if ever, analyzed at a "multi-factor" or "population level" over myriad apps. Expanding how we approach app accessibility to encompass the rich ecosystem in which apps exist can drive innovations in how we work to enhance accessibility. Fortunately, other areas of study provide a model for multi-factor population-level analyses. One such area is epidemiology, which examines health on a population level from a systems perspective. Whereas a physician treats a single patient, an epidemiologist considers the health of a whole population of patients. Analogously, a designer or developer might address the inaccessibility of an individual app, but a population perspective on app accessibility might reveal the causes of systemic problems and suggest potential solutions. An example would be discovering that a widely-used interface toolkit was responsible for inaccessible widgets used in many apps.

We propose an epidemiology-inspired framework for the examination of mobile app accessibility. We emphasize that this metaphor supports the social model of disability [29]. App accessibility is a community responsibility, as captured by our multi-factor framing (see Figure 1) that guides how different parts of the community can contribute to app accessibility. As more companies invest resources into accessibility and more researchers investigate app accessibility, it becomes increasingly beneficial to have a conceptual framework from which to guide thought and action. Conceptual frameworks (e.g., [7]) give a common vocabulary to ground discussion, guide efforts to improve accessibility with known strategies, and illuminate opportunities not previously considered. We acknowledge that the concepts in our framework are numerous, but we believe that this is indicative of the richness of the framework and of its potential to inspire and inform thought and action.

Adapting a model from epidemiology [34], Figure 1 illustrates many factors that act upon an app during its creation, distribution, maintenance, and usage. These factors range from *intrinsic factors* that are tightly encapsulated within each individual app to *extrinsic factors* that indirectly but influentially affect app populations. Example factors, listed from intrinsic to extrinsic, include source code, visual design, development and testing tools, operating systems, assistive technologies used, app popularity, company and government policies, and public opinions. As this framing exemplifies, apps do not exist independently of one another or of their environments. A natural extension is to recognize that neither do their accessibility strengths or weaknesses. Understanding how these factors interact and influence the accessibility of apps over time can help in improving app accessibility through development of preventative measures and post-release repairs [37].

Developing an understanding of how a variety of factors contribute to app accessibility requires recognizing the value of varying levels of analysis, from individual entities to populations at specific moments and over time. Many well-established scientific disciplines have benefitted from longitudinal population-level analyses, such as ecology [33], oceanography [22], and computer security [9]. As stated, we chose epidemiology [20] as our metaphor for our app accessibility framework. We construct our epidemiology-inspired framework and, although no metaphor is perfect or without limitations, we advance the claim that the study of app accessibility can benefit from epidemiology's well-developed language and approach to collecting, analyzing, and acting upon longitudinal multi-factor population-based data. To the best of our knowledge, ours is the first attempt to frame app accessibility as a "population science."

To put our conceptual framework through its paces, we apply it in an analysis of accessibility barriers in popular Android apps available on the Google Play Store. We analyze a sample of 100 apps for nine *determinants*, or causes, of a variety of "inaccessibility diseases" using Google's Accessibility Scanner [19]. We present the *prevalence* of different determinants, motivated by the objective of "Determining the Extent of the Disease" in the population (see Section 4.2). We then reflect on how our framework and preliminary data informs future work.

Our research contributions are twofold:

 A novel conceptual framework for monitoring, analyzing, and acting upon longitudinal multi-factor large-scale data on mobile

- app accessibility. Our framework highlights wide-ranging intrinsic and extrinsic factors that influence app accessibility, motivates the collection and analysis of large-scale data, and guides opportunities for enhancing treatments for app "diseases" of inaccessibility.
- Empirical results from a framework-guided analysis of a stratified sample of 100 apps from the Google Play Store. Motivated to determine the extent of the disease in the population, we found high *prevalence* with 100% of apps having an "inaccessibility disease" based on the nine determinants scanned for.

#### 2. REAL-WORLD EXAMPLES

We present two real-world examples of population-level factors that influence app accessibility and how they fit into the epidemiology-inspired framework. The examples present elements that are *infectious agents* that carry inaccessibility within Android Studio [2] and Android's Floating Action Button design tutorial [17]. These examples both exemplify how factors apart from developer-written source code affect the likelihood of an accessibility barrier.

#### 2.1 Android Studio App Designer

Android Studio is the development environment released by Google for creating Android apps and is one of the most popular tools for Android developers. Due to its widespread use, the accessibility of the Android features it provides has a large impact on the accessibility of the whole population of Android apps.

Android Studio includes a drag-and-drop WYSIWYG Layout Editor. The editor provides basic widgets including Image Buttons for common functionality, such as a star icon for "favoriting." When an icon button is dragged onto an interface, Android Studio generates the layout code in a separate file that defines the button, its layout size, and other basic features. A notable omission within the generated code is the Content Description, the field a screen reader uses to describe an icon button. If that field is not manually added by the developer, the app will have an inaccessible button for people using a screen reader. As an approach to addressing this, when the content description field is non-existent or has no content, Android Studio will issue a warning that provides options to: (1) guide the developer to add the field, or (2) set a flag to ignore all warnings of that type.

This example illustrates the *transmission* of an inaccessible button *disease* from an *infectious agent*, the icon button, to a *host* app. The *determinant*, or cause of the disease, is the missing content description. Our epidemiology-inspired framework then motivates an in-depth analysis to *evaluate the existing preventative treatment* of the warning to determine if it is sufficient at preventing the spread of the disease.

#### 2.2 Android Floating Action Button Design

Floating action buttons are a part of Google's Material Design for Android, a guide for a more unified design in Android apps [24]. Floating action buttons are already being adopted in popular apps such as Skype, Gmail, Facebook Messenger, and Dropbox. Floating action buttons, however, are potential *infectious agents* carrying inaccessibility. These buttons are typically separate from standard menu bars, "floating" in a visually prominent location, such as in the bottom-right corner of the screen, highlighting the most important action. Android provides design guidelines for how to employ these buttons in interfaces, including outlining how the buttons should look, act, animate, and function. Such buttons might become accessibility barriers to people who are blind or have a

motor impairment because they are not anchored to traditional menus, making their location in the linear navigation order unexpected or inconvenient. Switches and linear screen reader navigation are examples of assistive technologies that depend on linear navigation orderings. Floating action buttons might also cause other accessibility barriers with explore-by-touch screen readers because the design guidelines recommend that floating action buttons animate, move, or switch functionality with changes in app state, which might be difficult to track non-visually.

This example illustrates *transmission* of a second inaccessible button *disease* from an *infectious agent*, the floating action button design, to a *host* app. One *determinant* of the disease is the lack of intuitive integration of the button into linear navigation order. Another *determinant* is the lack of feedback for floating action button state transitions. This *infectious agent* lives in the *repository* of Google's Material Design.

#### 3. RELATED WORK

We see two major strands of related work, that of mobile app accessibility and that of population-level or large-scale analyses of the web for accessibility or of apps for other purposes. We address both in the subsections that follow.

#### 3.1 Mobile App Accessibility

There is limited work assessing the accessibility of mobile apps. Milne et al. [25] investigated nine mobile health apps on Apple iOS for adherence to seven accessibility features and found that all of the apps had at least one feature missing. Moreover, many of the barriers were not covered in Apple's accessibility guidelines, which focus primarily on individual elements versus interactions between elements. This study fits into our conceptual framework by looking at *prevalence* of inaccessibility, although on a small scale. It also fits the objective of assessing existing treatments (i.e., the guidelines).

Yu et al. [36] assessed the interface and navigation accessibility of six mobile health apps through user tests with six people with spina bifida. They identified many enhancements that would increase the app's accessibility. These studies begin to establish the *lethality*, or severity, and *prevalence* of accessibility barriers. They also fit the objective of inspiring new treatments. Our framework would also motivate the collection of data needed to assess if the new enhancements were effective.

To guide developers in enhancing app accessibility, Google [1] and Apple [4] have mobile accessibility guidelines. W3C also issued a note on how to apply existing web accessibility guidelines to mobile devices [15]. Studies analyzing the success of web guidelines suggest that guidelines are not sufficient for ensuring accessibility, due to a number of factors that include lack of developer knowledge, difficult to implement recommendations, difficulties testing for adherence, or the mismatch between actual user concerns and guideline recommendations [13,23,26]. Google's Accessibility Scanner [19] and Apple's Accessibility Inspector [5] are tools for app accessibility analysis. Both tools run on an app interface, screen by screen, and return an analysis flagging common accessibility barriers such as buttons that are too small, images lacking text descriptions, and elements with problematic color contrast. These tools can only be applied to a single app at a time and must be guided interactively. Our framework motivates the development of advancements in analysis tools to allow for larger-scale analyses with more detail on accessibility problems.

#### 3.2 Large-Scale Analyses

Large-scale app analyses have been conducted to understand the effectiveness of web accessibility guidelines, vulnerabilities in apps, app usage patterns, and popular designs. This prior work

demonstrates insights that can be gained from such analyses and provides further motivation for designing and leveraging population-level analyses for app accessibility.

How well the existing guidelines and tools work to address accessibility is largely under-studied. Hanson and Richards [21] performed a longitudinal study of changes in web accessibility on over 100 websites over 14 years. They concluded that government websites tended to be more accessible than non-government sites and that accessibility overall was getting better, but most sites still failed on at least one simple accessibility feature.

Richards, Montague, and Hanson [30] further investigated potential indirect factors influencing accessibility, including changes in coding practices, devices, browser capabilities, and the importance of page rank. They concluded these indirect factors might account for some increase in web accessibility and discussed the potential of considering indirect accessibility when developing new technology.

Bigham et al. [8] studied web accessibility by analyzing differences between sighted and blind people's browsing behaviors. Participants used a web proxy to perform their normal web browsing in their home on their own equipment over the course of a week. The data collected was analyzed for statistical differences between sighted and blind people's browsing experience using metrics such as number of websites visited that had images with alt text, number of interactions with dynamic content, and timing spent on common tasks. They used the differences in these metrics as a measure of the frequency of accessibility barriers on the web and how those impact browsing experiences.

These works exemplify the types of insights that can be gained through large-scale and longitudinal studies. Creating techniques that allow for such studies of mobile apps could allow similar insights into how successful existing interventions are, into potentially impactful unconsidered influences, and into opportunities for improvement. Our epidemiology-inspired framework helps to structure our approach to creating those techniques.

Large-scale analyses of app usage can reveal patterns in terms of duration, app category, and context (e.g., time of day, location) [10,27]. The results of these studies aim to inform app design [27] or to provide a basis for an app recommendation system [10]. These types of analyses have yet to be applied with a focus on mobile accessibility, but could be insightful. For example, analogous to prior analysis of web accessibility [8], the difference in time spent in communication apps between those who use a screen reader and those who do not could suggest an accessibility barrier.

Population-level analyses have also been used to explore interactions between apps and more extrinsic factors through analyzing code reuse [28], design reuse [16], and widget and layout popularity [31]. For example, Mojica et al.'s [28] insights support the interdependence of apps by highlighting the prominence of code reuse. The ERICA project [16] similarly analyzed interface designs and user traces with the aim of informing future designers. App interdependence is a key component of our epidemiology-inspired framework, and motivates extending analyses to include the impact of such code reuse and popular design patterns on accessibility.

Computer security also has a long history of using large-scale studies to understand the prevalence of security vulnerabilities, their sources, and how they spread. In work that is perhaps most similar to ours, Gil et. al. [18] propose a "genetic epidemiology approach to cyber-security" using large-scale automated analyses to create tools to determine the probability of a network being susceptible to a threat. The authors focus on computer networks and genetic mutation detection concepts from genetic epidemiology. By

contrast, we create a broader framework utilizing many more concepts from general epidemiology applied to mobile app accessibility.

#### 4. EPIDEMIOLOGY FRAMEWORK

Epidemiology regards human health as holistic physical, emotional, and social well-being, not just the absence of illness. Epidemiology acknowledges that an individual's health cannot be understood in isolation and is instead the product of continuous interaction with environmental and social factors [11]. We utilize key terminology, concepts, and techniques from epidemiology to frame mobile app accessibility in a similarly holistic fashion. A *healthy* app is one whose essential functionality is accessible and usable to all, not just an app that has no rudimentary accessibility errors. Our framework defines a single app as a potential *host* of one or more *diseases* of inaccessibility. A *population* consists of a large group of apps, such as: all apps in existence, all Android apps, all apps that use the Google Map library, or all shopping apps.

Inspired by epidemiological concepts and the five objectives of epidemiology presented by Gordis [20], we offer a conceptual framework to guide the thoughts and actions of researchers and developers concerning app accessibility. We present the terminology for this framework in Tables 1a-d, showing the analogies drawn between epidemiology and app accessibility, with examples.

#### 4.1 Identify Factors and Causation

Addressing a disease requires understanding what causes it and what factors make the entity more (risk factor) or less (protective factor) likely to contract it. The same is true for various "inaccessibility diseases" that arise in apps. By understanding where diseases come from, how they spread, and what factors affect an app's risk, we can better guide the development of treatments.

We define a *factor* as characteristics of an app, or of the ecosystem in which an app is developed, maintained, and used, that impact the likelihood of an app having an inaccessibility *disease*. There are

risk factors that increase the likelihood of disease and protective factors that reduce the likelihood. Figure 1 presents a structure for understanding the many factors within the ecosystem that impact accessibility. Much of the language and structure of the framing are inspired from the "model for analysis of population health and health disparities" presented in epidemiology [34].

Epidemiological elements move from *intrinsic* to *extrinsic* factors. Intrinsic factors include the core of an individual app. At the other end of the spectrum are highly extrinsic factors, or those that impact many apps in a manner that is removed from their source code.

Starting at the intrinsic end of the spectrum (see Figure 1), there are the metaphorical biological and genetic factors (i.e. an app's source code and design). Progressing toward extrinsic factors, the spectrum continues into factors that directly impact the biological characteristics. These factors include individual behavior such as code reuse through libraries, copying from repositories or tutorials, frequency of updates, testing techniques, and tools used. Factors such as tools, testing, and code provenance not only reflect what app building strategies are used but also the trust in those strategies. Having high trust in a tool might reduce developer sense of responsibility for investigating accessibility barriers. Individual demographics are closely tied to these factors. These include app age and category (e.g., travel, shopping, entertainment). The next section of the spectrum is more extrinsic than intrinsic. Within physical context, there is the device upon which the app is running, the OS and OS version, and any accessibility software or hardware being used. These elements have fewer direct interactions with the app's biological and genetic factors. Yet physical context can impact an app's accessibility based on how the source code and physical context interact and support one another. For example, different versions of a screen reader might interact differently with app source code, resulting in different levels of accessibility within the same app, dependent on physical context.

**Table 1**: Epidemiology-inspired terminology and its mapping to mobile app accessibility with examples. (a) Terms describing a single app (a) Terms Describing an App

Term	Epidemiology	Accessibility	Example(s)
Health	State of complete physical, social, and mental well-being, not just the absence of disease	State of complete accessibility and usability, not merely the absence of obvious accessibility problems	An app has all its buttons labeled but their labels so poorly describe their functions that the app is almost impossible to use
Disease	A condition that interferes with a vital physiological process	An accessibility barrier	An app with a calendar that cannot be traversed with a screen reader would have an "inaccessible calendar disease"
Host	An organism that can be infected	An app that can have an accessibility barrier	A specific app (e.g., the Yelp app)
Case	An instance of a particular condition	A single instance of an app with an inaccessibility disease	An instance of the Toggl app with an unlabeled button
Infectious Agent	An entity that carries and transmits a disease	A component that carries or transmits disease	The icon button widget from Android Studio (see Section 2.1)
Determinant	A factor (entity, characteristic, behavior, or event) that directly influences disease occurrence	The root cause (element, characteristic, code, or design) of an accessibility barrier	The missing content description within the button's source code
Factor	An aspect of behavior, lifestyle, environment, or inherited characteristic that is associated with increased occurrence of a disease	A characteristic of an app or of the ecosystem in which an app is developed, maintained, and used that impact the likelihood of an app having an inaccessibility disease. Can be risk or protective	(See Factors and Causation Section 4.1)
Usual Source of Care	The place a patient usually goes when sick or needing advice about health	The way an app is normally tested for accessibility	Automated tests; Blindfolded developer
Diagnosis	The process of determining by examination the nature and circumstances of a disease	The process of determining the existence and cause of an accessibility barrier	By hand exploration; Google Accessibility Scanner
Life Expectancy	Average number of years of life remaining based on individual, population, and environment characteristics	How long before an app is abandoned based on its risk and protective factors, environment, and characteristics. Can be of development or use	How long app is maintained; Time between download and abandonment

 Table 1 cont. (b) Terms describing a disease. (c) Population-level terms. (d) Terms for taking action on epidemiology-inspired data.

#### (b) Terms Describing a Disease

Term	Epidemiology	Accessibility	Example(s)
Reservoir	The habitat in which an infectious agent normally	A harbor for accessibility barriers	Toolkits;
	lives, grows, and multiplies		Design guides
Contagiousness	How capable a disease is of being transmitted by	The ease at which an accessibility barrier can be	Highly contagious: An accessibility
	contact or close proximity	transmitted given its host and environment	barrier within core library source code
Natural History of	The temporal course of disease from onset to fatal	The process of an accessibility barrier being	See Section 4.3
a Disease	termination, remission, relapse, or recovery	introduced, encountered, fixed or ignored, and	
		perpetuated or permanently remedied. May be	
		of use or development	
Incidence	Measure of the frequency of a new case of the	A measure of the frequency of new occurrences	Number of new cases of inaccessible
	disease occurring in a population over time	of an accessibility barrier in a population over time	buttons in the Top 100 apps released
			in a month
Prevalence	The number or proportion of cases of a disease in	The number or proportion of apps with a particular	Number of apps in Top 100 with an
	a given population	disease in a given population	inaccessible button
Lethality	How likely is a disease to cause death or	How likely is an app to be abandoned due to	Highly lethal: An log-in button that can't
	complications	accessibility barriers	be activated with a screen reader
Transmission	Any mode or mechanism by which an agent is	How an accessibility barrier enters an app	Copy-paste repository code;
	spread		Using a drag-and-drop tool

#### (c) Population-Level Terms

Term	Epidemiology	Accessibility	Example(s)
Population	The total number of persons in a particular group (e.g., all people with a certain occupation)	The apps or a group of apps under consideration	Google Play Store Top 100; All transportation apps
Census	The enumeration of an entire population with details including residence, occupation, age, etc.	An enumeration of all apps including versions, release dates, APK, platform, health status, etc.	The Androzoo [3] collection of apps, versions, and security vulnerabilities
High-Risk Group	A group in the population with an elevated risk of disease	A group of apps at elevated risk of having a particular accessibility barrier	Android apps are more at risk for inaccessibility than iOS apps
Outbreak	The occurrence of more cases of a disease than expected in a given area or group over a particular period of time	Occurrence of more cases of accessibility barriers or a particular determinant than expected in a period of time	Significant increase in number of unlabeled buttons in a week
Mortality Rate	The measure of frequency of death in a population during a specified time interval	A measure of how often apps are abandoned, for any reason, during a specified time interval	70% of apps are abandoned within a week of downloading
Herd Immunity	The resistance to an infection of an entire group because of a substantial proportion being immune. Herd immunity is based on having a substantial number of immune persons, thereby reducing the likelihood that an infected person will encounter a susceptible one.	An app's resistance to an accessibility barrier because its ecosystem is dominated by factors that are accessible	Minimizing the number of widgets in Android Studio that introduce accessibility barriers
Health Indicator	A measure that reflects, or indicates, the state of health of people in a population	A measure that reflects, or indicates, the state of accessibility within a population of apps	The number of apps with unlabeled buttons
Detection Bias	Can occur when people with a risk factor are more likely to have a disease detected because of intense follow-up	Can occur when certain apps are more likely to have accessibility barriers detected because of closer scrutiny	Apps built by developers who themselves have a disability might be more likely to have early diagnosis of accessibility barriers than other apps
Common Source Outbreak	An outbreak that results from a group of persons being exposed to a common disease agent	When there is a common source for an increased incidence of an inaccessibility disease	An OS update that causes widespread inaccessibility

#### (d) Terms about Taking Action

Term	Epidemiology	Accessibility	Example(s)
Public Health	Systematic collection, analysis, interpretation, and dissemination of ongoing health data to gain knowledge of disease patterns, and to control and	Systematic collection, analysis, interpretation, and dissemination of ongoing app accessibility data to gain knowledge of accessibility patterns	Community reporting by and for people with disabilities about the accessibility of certain apps
	prevent disease	and to control and prevent barriers to access	,
Treatment	Techniques to combat a disease. Includes prevention and therapy.	An intervention designed to reduce or eliminate an accessibility barrier or its impact. Includes prevention and therapy.	App developer tools that aid in the detection and remedy of accessibility barriers
Prevention	Treatment measures to prevent disease (e.g., immunization, limiting exposure to risk factors)	Treatment measures that prevent an app from having an accessibility barrier	Screening toolkits; Thorough testing
Therapy	Measure to treat a contracted disease, reduce its impact on health, or reduce its spread	A treatment that repairs an existing inaccessibility disease	Adding custom labels to buttons
Universal Precautions	Recommendations issued to minimize the risk of transmission of pathogens by health care and public safety workers	Population-based prevention with best practices that all apps should follow to reduce inaccessibility	Accessibility guidelines; Integration of accessibility testing into general quality assurance

Social context encompasses the popularity of an app and how that popularity can impact the accessibility standards to which the app is held. Social relationships cover how vocal people in the community are about accessibility, how active people are in demanding that an app be accessible, and how responsive an app is to adapting to critical feedback.

The final, most extrinsic factors include those on the institutional and societal level. Within *institutional context*, there are education, company, and government influences. *Education* influences include the education of developers for creating accessible apps, of users on existing accessibility support, of the community on the importance of advocating for accessibility, and of institutional leaders on the importance of prioritizing and integrating accessibility considerations.

Company factors consider how companies can impact the accessibility of their apps by dedicating resources to accessibility, choosing tools to help enhance accessibility, and creating policies that enforce accessibility within their organizations. Government factors are similar, but on a larger scale. The government's role in funding allocation, public initiatives, policies, lawmaking, enforcement, and advocacy all play into the accessibility of apps. At the extrinsic end of the spectrum is social condition. This covers the cultural norms and public expectations of a whole society. For example, whether accessibility is viewed as a bonus or an essential requirement and how much society supports the allocation of resources for achieving better accessibility.

All factors throughout the spectrum interact with one another and shape the ecosystem in which an app is created, maintained, and used. Changes in any one can impact others up and down the spectrum, potentially affecting accessibility. Structuring our understanding of *how* these factors affect an app's risk for acquiring an "inaccessibility disease" can guide accessibility enhancing treatments.

#### 4.2 Determine the Extent of a Disease

In a world of limited resources, it is essential to direct those resources toward the most impactful problems. Epidemiologists determine the extent of a disease in a community, through measures such as incidence and prevalence, to plan health services, facilities, and health-provider training. App accessibility could benefit from similar metrics. These metrics include disease prevalence, or the extent to which "inaccessibility diseases" occur in an app population. For a given disease, metrics also include identifying the prevalence of determinants, or causes of diseases. Properties of the determinant can also be measured, such as lethality, a measure of severity defined as the likelihood an app will be abandoned due to an accessibility barrier. Finally, metrics such as incidence that measure how many new cases are emerging over time can help identify whether a new risk factor has emerged that impacts many apps. An example would be an accessibility barrier created by a widespread OS update. The objective of determining the extent of a disease gives a data-driven focus to addressing app inaccessibility.

#### 4.3 Study Natural Histories

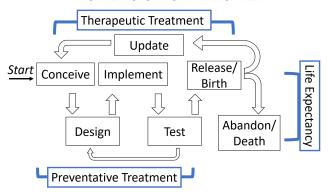
Our next inspiration from epidemiology is the study of the progression of a disease in a host. Epidemiologists map disease progression from exposure to a risk factor or infectious agent, to early disease onset, to the appearance of symptoms, to diagnosis, and finally to outcome. This progression model, known as the natural history of the disease, informs what risk factors and symptoms to be alert for, what impact the disease will have if untreated, and where in the timeline there exist opportunities for preventative or therapeutic treatments [20]. Rather than modeling the natural history of an "inaccessibility disease," we use similar

concepts to model the progression of an app through two important phases of its existence: (1) its creation and maintenance, and (2) its usage [12]. Modeling how an app progresses through these phases frames thinking about when a host app might be exposed to a risk factor or infectious agent, at what stages in the progressions the disease might manifest and be diagnosable, and what impact the disease might have. The natural histories also inspire when a treatment, preventative or therapeutic, might be applied most effectively.

#### 4.3.1 Natural History of App Development

The "Natural History of App Development" (Figure 2) outlines the stages of app creation and maintenance. Pre-birth, or before an app is released, the app goes through iterative steps of conception, design, implementation, and testing. Interventions within this period are *preventative treatments*. A successful preventative intervention will treat an "inaccessibility disease" before the app is released for use. As with epidemiology, preventative treatment is preferred to *therapeutic treatment* (i.e., after release), as it prevents placing a burden on the user community.

#### NATURAL HISTORY OF DEVELOPMENT



**Figure 2.** The natural history of app development model represents the design and implementation process an app goes through pre-release and post-release. It serves as a framework for where new treatments might be introduced.

However, it is difficult to prevent all "diseases" in an app before the app is released. We then consider the next stages of the app's post-birth life, which is an iteration on pre-birth stages through a series of updates [12]. These updates might be driven by bug fixes, end-user feedback, the app creator's desire for new or extended features, or any number of other factors. This update stage might occur at varying rates, from daily to yearly. This stage presents an opportunity for *therapeutic treatments* that address accessibility barriers or vulnerabilities in released apps. It is unfortunately possible that updates might introduce or worsen "inaccessibility diseases." It is therefore beneficial to monitor an app's accessibility over time.

The last important milestone in the natural history of development is death. In this stage of natural history, death is defined as when an app is no longer being maintained. A "dead" app will not benefit from treatment aimed at developers or maintainers, such as guidelines or source code testing tools, and requires other forms of remediation.

#### 4.3.2 Natural History of App Usage

We also present the "Natural History of App Usage" (Figure 3), which focuses on the environment of usage on a device by an end user. An app's usage is born at the beginning of its active use. Pre-birth stages include finding and downloading an app. Preventative treatment can be introduced at these stages. For example, by adding the ability to filter searches for healthy, accessible apps or by adding an accessibility rating to an app download page. Such

preventative treatments would allow a user to understand the health of the app and potentially avoid trying apps that are "diseased."

# Preventative Treatment Start Find Download Birth Encounter Work-Around Life Expectancy Abandon/Death of Usage

**Figure 3.** The natural history of app usage model represents the process by which an end user finds, downloads, uses, and abandons an app. The usage stage includes first usage, or *birth* of usage. Within usage, someone might cycle through the stages of encountering a barrier and trying to work around it. The progression could ultimately end when a user abandons an app and usage *dies*.

An app's usage-birth happens when it is first opened on the device. During usage, barriers caused by "diseases" might be encountered and work-arounds might be attempted. Usage-death occurs when the person discontinues use entirely. Therapeutic methods could be introduced within usage or abandonment. An example of an existing treatment is found in Apple's and Google's screen readers, an end-user can create custom button labels for fixing poorly labeled elements. A post-death treatment could prompt a user to submit feedback on why an app's usage has ceased.

#### 4.4 Evaluating Existing and New Treatments

Epidemiology is motivated to collect information to guide the development of intervention methods and modes of health care delivery. A key component to achieving that is being able to evaluate the effectiveness of interventions in order to focus efforts on the most promising strategies.

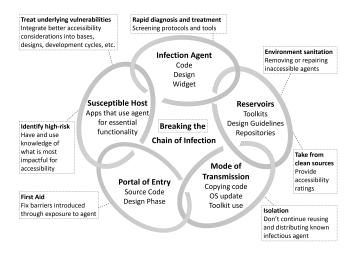
App accessibility efforts would benefit from expanding evaluation techniques, such as those motivated by our epidemiology-inspired framework. Existing accessibility enhancement techniques include preventative treatments such as developer guidelines [1,4] and automatic interface analysis tools [5,19] as well as therapeutic treatments such as adding custom labels for screen readers and forums where people can search for assistance [6].

Some existing treatments might have been tested on a small scale with user testing or on a small number of apps, but systematic population-based longitudinal multi-factor analyses are lacking. Such analyses could provide more insights into the effectiveness of treatments that address accessibility diseases and highlight opportunities for improvement.

Example metrics from epidemiology include: (1) tracking the *prevalence* or *lethality* of different disease *determinants*, or causes, in the *population* (e.g., how many Android apps have an unlabeled image button, or how many apps in that same population are abandoned because of that "inaccessibility disease"); (2) performing such tracking before and after a treatment is introduced (e.g., adding the empty content description warning in Android Studio), and (3) examining whether a treatment influences factors as expected (e.g., logging whether missing content description warnings are frequently muted in Android Studio). An impactful treatment should be reflected in the metrics of the whole population. By collecting population-level longitudinal multi-factor data, we can better evaluate the strength of different approaches.

#### 4.5 Breaking the Chain of Infection

Although not one of Gordis' five objectives of epidemiology [20], the *Chain of Infection* [14] (Figure 4) is another helpful concept for understanding how different factors interact in the spread of disease. The chain portrays the links between a disease agent, a susceptible host, and how a disease spreads. We similarly conceptually model different *hosts*, *agents*, and *reservoirs* for app accessibility barriers. This model structures an understanding of the interactions between agents, hosts, and transmission.



**Figure 4.** The Chain of Infection helps visualize where an accessibility barrier originates and how it spreads into host apps. Working to break the chain at any one major link—infectious agent, reservoir, transmission, portal of entry, or susceptible host— can guide where treatments are introduced. Inspired by [14].

This model is further useful with its extension into *Breaking the Chain of Infection* [14]. If any link of the chain is broken, then the disease cannot spread. By looking at each component in the chain as an opportunity to disrupt the flow of a disease, we can better consider where interventions could be introduced effectively, what those interventions might look like, and what resources need to be involved for intervention success.

This cycle can be applied to the Android Studio unlabeled icon button case study (see Section 2.1). We start by defining the app as a susceptible *host* for the inaccessible button *disease*. The icon button widget acts as the *infectious agent* with the disease *determinant* being its missing content description. The agent resides in the *reservoir* of the Android Studio design interface. It is *transmitted* through the developer's use of that interface with a *port* of entry at the source code implementation stage.

Establishing the links between the elements helps to structure the consideration of possible interventions. Currently, Android Studio provides a compilation warning for the missing content description, effectively applying *first aid* (i.e., a warning) in the *portal of entry* (i.e., the source code). The existing accessibility guidelines for Android act to *treat underlying vulnerabilities* of the host app in the form of addressing lack of education of developers. A potential *treatment* at the *agent* (i.e., Image Button widget) link could be to create a default content description for default Android icon buttons. Framing accessibility within this chain provokes thinking about causes of inaccessibility in greater granularity and inspires new opportunities for addressing this problem.

#### 4.6 Inform Public Policy and Regulation

Epidemiology's consideration of multi-factor and population-level influences on health within an ecosystem guides data collection and analysis. In turn, that data can be applied to impact public health. Mirroring Gordis' [20] final objective for epidemiology, Informing Public Policy and Regulation, we consider how a population-based model of app accessibility can change the app environment to enhance the health of apps. Changes could include legislation (e.g., web accessibility [32]), company-enforced vetting of apps, initiatives to inform developers, or initiatives to educate people on available treatments for their apps. Data-driven direction and structure can propel these changes to happen. For example, as in the introduction of this paper, the percentage of people in the world with disabilities is often used as motivation for accessibility work. Similar data around the prevalence and lethality, or impact, of app accessibility problems could compel policy changes. An epidemiology-inspired framework helps inform what data collection, analysis, and presentation might look like.

#### 5. EXERCISING THE FRAMEWORK

Our chief contribution in this paper is conceptual, providing a new framework that reshapes how we think about and work to improve app accessibility. To demonstrate how this framework guided our own thinking, we present an initial empirical study of the *prevalence* of various "inaccessibility diseases" in Android apps.

#### 5.1 Method

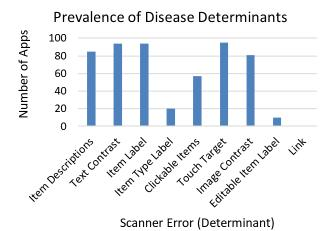
We took a stratified sample from the *population* of top free Android apps. Apps were selected from the "top downloaded, free" lists in the Google Play Store in each of ten categories (i.e., our strata): Business, Communication, Education, Entertainment, Health and Fitness, Maps and Navigation, Medical, Productivity, Shopping, and Social. We excluded apps that required a specialized log-in (e.g., a bank account or subscription) or blocked automated scanning (e.g., banking apps often block taking screenshots). Ten apps from each category were analyzed, totaling 100 apps. For each app, 4-8 primary tasks were identified. For example, in the "Indeed Job Search" app, the tasks were as follows: recover forgotten password, log-in, search for jobs, apply for jobs, and access settings. Google's Accessibility Scanner [19] was the *diagnostic tool* used to scan each screen required to complete the tasks for *determinants* of various "inaccessibility diseases" (Table 2).

**Table 2.** The accessibility errors, or *disease determinants*, reported by Google's Accessibility Scanner provide a *health indicator* for apps.

Error	Description
Clickable Items	Overlapping clickable items
Editable Image Label	TextView has a content description. This might interfere with a screen reader's ability to read the content of the text field
Image Contrast	Low contrast in image or icon
Item Descriptions	Items with identical speakable text
Item Label	Missing element label
Item Type Label	Item label ends with type, e.g., "Play Button." TalkBack automatically announces item type, so information is redundant
Link	URL in link may be invalid
Text Contrast	Low text contrast between foreground and background
Touch Target	Item is too small

#### 5.2 Results

The prevalence of each disease determinant is the number of apps in which each error occurred (Figure 5). The most prevalent determinants are Touch Target (95% of apps), Item Label (94%), and Text Contrast (94%). Slightly less prevalent are Item Descriptions (85%), Image Contrast (85%), and Clickable Items (57%). The least prevalent determinants were Item Type Label (20%), Editable Item Label (10%), and Link (1%).



**Figure 5.** The high prevalence of disease in the tested apps highlights that apps are still largely inaccessible, even for simple determinants like item labels. All of these determinants can result in various "inaccessibility diseases," like the "inaccessible button disease."

To provoke thinking about whether determinants co-occur, Figure 6 presents the distribution of disease determinants per app. Based on the determinants tested, all of the apps had some form of an "inaccessibility disease;" in other words, they all presented at least one of the nine determinants as symptoms. Seventy-two percent of apps were diagnosed with either five or six determinants (36% each). The remaining distribution is skewed slightly left with 3% of apps diagnosed with one determinant, 2% of apps with two, 2% with three, 9% with four, 10% with seven, 3% with eight, and no apps presenting a case with all determinants. It is important to note the limitations of the Google Accessibility Scanner diagnostic tool and the impact those limitations have on the results. For example, the three apps with a single determinant all presented a single Item Label error on all tested screens. In each case, the single error reflected the fact that their entire interface was a canvas that presented itself as a single item to the accessibility API (i.e., the entire screen is inaccessible, but only one error is reported).

#### **5.3 Discussion of Results**

To our knowledge, there is no large-scale *census* of how prevalent different accessibility barriers are in mobile apps. The *prevalence* report presented above works toward such a census on the most prominent accessibility barriers in the *population* of top Android apps. Our findings, albeit preliminary, show that significant accessibility barriers, such as missing item labels, are still widely prevalent in apps. Situating these findings within our new conceptual framework, we can see how this type of data can motivate the need for dedicating resources to reducing even basic accessibility barriers and serve as a metric for evaluating the effectiveness of existing interventions.

### 40 Sdd 30 20 0 1 2 3 4 5 6 7 8 9 Number of Errors

Number of Determinants / App

**Figure 6.** The distribution of the number of errors in each app explores co-occurrences of different disease determinants. Co-occurrence might suggest different underlying influential factors.

Although *prevalence* is one useful metric of app accessibility, it does not alone capture disease causes or impact. The *lethality* of each case of inaccessibility varies due to the determinant and context. For example, the Item Label error is more lethal than the Item Type Label for a screen reader user. A Touch Target error may be more lethal for someone with a motor impairment than an Item Label error. These observations motivate the development of advanced diagnostic tools and techniques that can give deeper insights into the most impactful determinants.

There are many co-occurrences of different determinants of inaccessibility (Figure 6). Cases where different lethalities of similar determinants co-occur are of special interest. For example, Item Description and Item Label are similar errors but Item Label is usually more lethal. An Item Label error will result in a screen reader saying "unlabeled button" versus an Item Description error will cause it to redundantly say "save button button." The co-occurrence of these determinants raises the question of why some elements get poor labels while others get none. The fact that the co-occurrence was not an isolated incident (at least 11% of apps tested had both errors) suggests that there might be underlying common factors involved. A more detailed analysis of what tools, education, or other factors contributed to some elements being labeled while others were not would give insight into: (1) in what stages of an app's natural history of development and usage it might be exposed to different infectious agents and determinants (e.g., what libraries are associated with unlabeled versus poorly labeled elements); (2) the effectiveness of current treatments; and (3) where in the chain of infection new treatments might be most effective.

Our results also highlight the limitations of current accessibility analysis tools. As noted above, the three apps that only have one error are due to the whole interface canvas being represented as a single, unlabeled element. This design makes them among the most inaccessible apps for screen reader users. Yet our current approach of counting types of errors, based on the granularity of the Accessibility Scanner, does not reflect the magnitude of those single error cases. Advancements in diagnostic tools would allow for the collection of better overall *health metrics*.

#### 6. TAKEAWAYS AND FUTURE WORK

Our epidemiology-inspired framework has influenced how we approach app accessibility, driving our initial *prevalence* analysis. Situating our analysis and findings within the framework guided our methods, structured the types of phenomena we investigated, and gave us language to discuss the results and how they impact the

larger ecosystem of app accessibility. The framework also provided many opportunities for considering future work in understanding and enhancing app accessibility.

The primary purpose and contribution of this paper is to introduce the epidemiology-inspired framework for app accessibility and to put a small piece of it through its paces in a preliminary analysis of disease *prevalence*. But, as the size of the entire framework makes clear, there are many other aspects of accessibility that can be measured in future work. Creating tools that allow for large-scale population-level analyses, tracing "inaccessibility diseases" in apps to identify potential *agents* (e.g., the Android Studio icon button example), and designing novel interventions beyond guidelines and individual developer tools are priorities for future work. Our new conceptual framework provides the motivation and structure to explore these opportunities. We acknowledge the sheer size and complexity of the epidemiology-inspired framework, but find it proportional to the problems and opportunities associated with improving the accessibility of the entire mobile app ecosystem.

#### 7. CONCLUSION

We have shown how epidemiology's motivation, language, techniques, and models are highly transferrable to the challenge of mobile app accessibility on a population-level, beyond just addressing individual apps. It is our hope that our epidemiology-inspired framework will shape, guide, and inform our current methods and priorities for addressing app accessibility by incorporating multi-factor, longitudinal, and population-level concepts.

#### 8. ACKNOWLEDGMENTS

We thank Anat Caspi of the Taskar Center for Accessible Technology at the University of Washington for her insights and feedback. This work was funded in part by the National Science Foundation under awards IIS-1053868, IIS-1702751, and DGE-1256082; the Wilma Bradley Endowed Fellowship in Computer Science & Engineering; a Google Faculty Award; and The Mani Charitable Foundation.

#### 9. REFERENCES

- Android Accessibility Developer Guidelines. https://developer.android.com/guide/topics/ui/accessibility
- Android Studio. https://developer.android.com/studio/index.html
- 3. Androzoo. https://androzoo.uni.lu/
- Apple Accessibility Developer Guidelines. https://developer.apple.com/accessibility/ios/
- Apple Accessibility Scanner. https://developer.apple.com/library/content/documentation/ Accessibility/Conceptual/AccessibilityMacOSX/ OSXAXTestingApps.html
- 6. AppleVis. http://www.applevis.com/
- Victoria Bellotti, Maribeth Back, W. Keith Edwards, Rebecca E. Grinter, Austin Henderson, and Cristina Lopes. (2002). Making Sense of Sensing Systems: Five Questions for Designers and Researchers. *Proc CHI 2002*, 415–422. http://doi.org/10.1145/503376.503450
- Jeffrey P. Bigham, Anna C. Cavender, Jeremy T. Brudvik, Jacob O. Wobbrock, and Richard E. Lander. (2007).
   WebinSitu: a Comparative Analysis of Blind and Sighted Browsing Behavior. *Proc. Assets* 2007, 51–58. http://doi.org/10.1145/1296843.1296854

- Matt Bishop. (2003). What is Computer Security? *IEEE Security & Privacy Magazine*, 1(1), 67–69. http://doi.org/10.1109/MSECP.2003.1176998
- Matthias Böhmer, Brent Hecht, Johannes Schöning, Antonio Krüger, and Gernot Bauer. (2011). Falling Asleep with Angry Birds, Facebook and Kindle – A Large Scale Study on Mobile Application Usage. *Proc. MobileHCI 2011*, 47–56. http://doi.org/10.1145/2037373.2037383
- 11. Urie Bronfenbrenner. (1979). *The Ecology of Human Development: Experiments by Nature and Design*. Harvard University Press.
- Parmit K. Chilana, Andrew J. Ko, Jacob O. Wobbrock, Tovi Grossman, and George Fitzmaurice. (2011). Post-Deployment Usability: a Survey of Current Practices. *Proc. CHI* 2011, 2243–2246. http://doi.org/10.1145/1978942.1979270
- Raphael Clegg-Vinell, Christopher Bailey, and Voula Gkatzidou. (2014). Investigating the Appropriateness and Relevance of Mobile Web Accessibility Guidelines. *Proc.* W4A 2014, 1–4. http://doi.org/10.1145/2596695.2596717
- Association for Professionals in Infection Control. (2017).
   Break the Chain of Infection. *Infection Protection and You: Healthcare Professionals*.
- Michael Cooper, Peter Korn, Andi Snow-Weaver, Gregg Vanderheiden, Loïc Martínez Normand, and Mike Pluke. (2013). Guidance on Applying WCAG 2.0 to Non-Web Information and Communications Technologies (WCAG2ICT). http://www.w3.org/TR/wcag2ict/
- Biplab Deka, Zifeng Huang, and Ranjitha Kumar. (2016).
   ERICA: Interaction Mining Mobile Apps. *Proc. UIST 2016*, 767–776. http://doi.org/10.1145/2984511.2984581
- Floating Action Button Usage Guidelines. https://www.material.io/guidelines/components/ buttons-floating-action-button.html
- Santiago Gil, Alexander Kott, and Albert-László Barabási.
   (2014). A Genetic Epidemiology Approach to Cyber-Security.
   Scientific Reports, 4, 5659. http://doi.org/10.1038/srep05659
- Google Accessibility Scanner. https://play.google.com/store/apps/details? id=com.google.android.apps.accessibility.auditor
- 20. Leon Gordis. (2004). Epidemiology. Saunders, Philadelphia, PA.
- 21. Vicki L. Hanson and John T. Richards. (2013). Progress on Website Accessibility? *ACM Transactions on the Web*, 7(1), 1–30. http://doi.org/10.1145/2435215.2435217
- Dale F. Leipper. (1961). Oceanography—A Definition for Academic Use. *Transactions, American Geophysical Union*, 42(4), 429. http://doi.org/10.1029/TR042i004p00429
- 23. Jennifer Mankoff, Holly Fait, and Tu Tran. (2005). Is Your Web Page Accessible?: a Comparative Study of Methods for Assessing Web Page Accessibility for the Blind. *Proc. CHI* 2005, 41–50. http://doi.org/10.1145/1054972.1054979
- 24. Material Design. https://material.io/guidelines/

- Lauren R. Milne, Cynthia L. Bennett, and Richard E. Ladner. (2014). The Accessibility of Mobile Health Sensors for Blind Users. http://scholarworks.calstate.edu/handle/10211.3/133384
- S. Milne, A. Dickinson, A. Carmichael, D. Sloan, R. Eisma, and P. Gregor. (2005). Are Guidelines Enough? An Introduction to Designing Web Sites Accessible to Older People. *IBM Systems Journal*, 44(3), 557–571. http://doi.org/10.1147/sj.443.0557
- 27. Trinh Minh, Tri Do, Jan Blom, and Daniel Gatica-perez. (2011). Smartphone Usage in the Wild: a Large-Scale Analysis of Applications and Context. *Proc. ICMI 2011*, 353–360. http://doi.org/10.1145/2070481.2070550
- Israel J. Mojica, Bram Adams, Meiyappan Nagappan, Steffen Dienst, Thorsten Berger, and Ahmed E. Hassan. (2014). A Large-Scale Empirical Study on Software Reuse in Mobile Apps. *IEEE Software*, 31(2), 78–86. http://doi.org/10.1109/MS.2013.142
- 29. Mike Oliver. (1990). The Individual and Social Models of Disability. *Joint Workshop of the Living Options Group and the Research Unit of the Royal College of Physicians*, Vol. 23.
- John T. Richards, Kyle Montague, and Vicki L. Hanson.
   (2012). Web Accessibility as a Side Effect. *Proc. ASSETS* 2012, 79-86. http://doi.org/10.1145/2384916.2384931
- Alireza Sahami Shirazi, Niels Henze, Albrecht Schmidt, Robin Goldberg, Benjamin Schmidt, and Hansjörg Schmauder. (2013). Insights Into Layout Patterns of Mobile User Interfaces by an Automatic Analysis of Android Apps. *Proc. EICS 2013*, 275–284. http://doi.org/10.1145/2494603.2480308
- 32. Section 508. https://www.section508.gov/
- 33. Arthur Tansley. (1987). What is Ecology? *Biological Journal of the Linnean Society*, *32*(1), 5–16. http://doi.org/10.1111/j.1095-8312.1987.tb00406.x
- 34. Richard B Warnecke, April Oh, Nancy Breen, Sarah Gehlert, Electra Paskett, Katherine L Tucker, Nicole Lurie, Timothy Rebbeck, James Goodwin, John Flack, Shobha Srinivasan, Jon Kerner, Suzanne Heurtin-Roberts, Ronald Abeles, Frederick L Tyson, Georgeanne Patmios, and Robert A Hiatt. (2008). Approaching Health Disparities From a Population Perspective: the National Institutes of Health Centers for Population Health and Health Disparities. *American Journal of Public Health*, 98(9), 1608–15. http://doi.org/10.2105/AJPH.2006.102525
- 35. World Health Organization. (2011). World Report on Disability. http://www.who.int/disabilities/world\_report/2011/report/en/
- 36. Daihua X Yu, Bambang Parmanto, Brad E Dicianno, and Gede Pramana. (2015). Accessibility of mHealth Self-Care Apps for Individuals with Spina Bifida. Perspectives in Health Information Managemen, American Health Information Management Association, 12(Spring). http://www.ncbi.nlm.nih.gov/pubmed/26755902
- Xiaoyi Zhang, Anne Spencer Ross, Anat Caspi, James Fogarty, and Jacob O. Wobbrock. (2017). Interaction Proxies for Runtime Repair and Enhancement of Mobile Application Accessibility. *Proc. CHI* 2017, 6024

  –6037.