A comparison of shark and wolf research reveals similar behavioral responses by prey

Aaron J Wirsing^{1*} and William J Ripple²

Marine and terrestrial ecologists rarely exchange information, yet comparing research from both sides of the land-sea boundary holds great potential for improving our understanding of ecological processes. For example, by comparing the interaction between tiger sharks (*Galeocerdo cuvier*) and dugongs (*Dugong dugon*) to that between gray wolves (*Canis lupus*) and elk (*Cervus elaphus*), we show that top predators in marine and terrestrial ecosystems trigger three similar types of anti-predator behavior: (1) encounter avoidance, (2) escape facilitation, and (3) increased vigilance. By implication, the ecological roles of top predators in both ecosystems may be more similar than previously thought, and studies that fail to account for multiple modes of anti-predator behavior are likely to underestimate these roles and the consequences of eliminating predators from ecosystems. We encourage more communication between marine and terrestrial ecologists, in the interest of generating further insights into ecosystem dynamics and conservation.

Front Ecol Environ 2011; 9(6): 335–341, doi:10.1890/090226 (published online 22 Jul 2010)

communication gap exists between marine and terrestrial ecologists (Chase 2000). This divide is due in part. to the perception that, because of key chemical and physical differences between marine and terrestrial environments (eg the presence or absence of an aquatic medium), many of the ecological processes operating in these two ecosystems are fundamentally different (Steele 1991; Carr et al. 2003). This perception is reinforced by compartmentalization within academic institutions and funding agencies (Raffaelli et al. 2005; Menge et al. 2009). Yet, information sharing across the land-sea boundary has fostered the development and dissemination of many valuable ecological insights, including concepts such as spatial and temporal scales and trophic cascades (Halley 2005; Menge et al. 2009; Terborgh and Estes 2010), and helped to answer pressing environmental questions, such as the nature of global carbon cycling (Cole 2005). Thus, where possible, a healthier exchange of information between ecologists working on

In a nutshell:

- Traditionally, there has been a communication gap between marine and terrestrial ecologists
- Using gray wolves and tiger sharks as examples, we show that top predators in terrestrial and marine ecosystems trigger similar behavioral responses among respective prey species, suggesting that they play similar ecological roles
- More frequent information exchange between terrestrial and marine ecologists should provide additional insights into our understanding of ecosystems and will help to guide conservation policy

¹School of Forest Resources, University of Washington, Seattle, WA *(wirsinga@u.washington.edu); ²Department of Forest Ecosystems and Society, Oregon State University, Corvallis, OR

Beyond the Frontier: Listen to Aaron Wirsing discussing this research on *Frontiers*' monthly podcast, at www.frontiersinecology.org. either side of the marine-terrestrial interface should yield new insights and general rules that enhance our understanding of each ecosystem, allow for better prediction of ecosystem responses to perturbation, and guide conservation policy (Steele 1991; Chase 2000; Duarte 2007).

Predator risk effects - lost foraging opportunities and reduced growth and reproduction experienced by prey investing in anti-predator behavior - are now widely acknowledged as having important implications for prev populations and ecosystem dynamics (Ripple and Beschta 2004; Schmitz et al. 2004; Creel and Christianson 2008; Heithaus et al. 2008). However, few studies have compared behavioral responses to predation risk in both marine and terrestrial settings (see Peckarsky et al. [2008] for an example), perhaps inhibiting the formulation of general rules governing the nature and ecological consequences of risk effects. Here, we highlight several striking examples of similarities between marine and terrestrial anti-predator behavior, paying special attention to parallels between the behavioral responses of dugongs (Dugong dugon) to tiger sharks (Galeocerdo cuvier) in the coastal seagrass ecosystem of Shark Bay, Australia, and of elk (Cervus elaphus) to gray wolves (Canis lupus) in the Greater Yellowstone Ecosystem, USA (Figure 1). Our goal is to show how insights can be gained from the "cross-pollination" of ideas from studies in different ecosystems and how this can encourage further communication and collaboration between ecologists tackling similar questions on either side of the land-sea boundary.

Behavioral responses of dugongs to tiger sharks

Dugongs are large, marine mammalian grazers that inhabit warm, coastal waters throughout the Indo–Pacific region. In Western Australia's Shark Bay, where dugongs number between 10000 and 14000 (Gales *et al.* 2004), shallow banks (water depth < 4.5 m) covered by dense






Figure 1. (*a*) *Tiger shark* (Galeocerdo cuvier); (*b*) *dugong* (Dugong dugon); (*c*) *gray wolf* (Canis lupus); *and* (*d*) *elk* (Cervus elaphus).

ing tactic – excavation – that gives access to relatively nutritious seagrass rhizomes (roots), but inhibits vigilance by requiring a head-down posture. Instead, they switch almost entirely to a less rewarding but safer tactic – cropping – that facilitates head-up surveillance, but only allows for the acquisition of nutrient-poor terminal leaves from seagrass plants (Wirsing *et al.* 2007c; Figure 2c). In other words, dugongs are only willing to take advantage of opportunities to harvest seagrass rhizomes through excavation behavior when there is less need to scan their surroundings for sharks.

Behavioral responses of elk to gray wolves

Elk are one of the largest terrestrial mammals in North America. Inhabiting grasslands and forest, these generalist herbivores can function as both grazers and browsers and are the

seagrass meadows (predominantly Amphibolis antarctica) lie amidst deeper channels (depths > 6 m) with sandy substrates. Because they are seagrass specialists, dugongs in this subtropical ecosystem spend the majority of their time foraging in shallow water (Wirsing et al. 2007a). However, the strength of this large-scale (hundreds of meters to kilometers) habitat preference is not temporally consistent. Rather, it varies over time because dugongs in Shark Bay must cope with the risk of predation by tiger sharks, which show a preference for shallow banks over deep channels (Heithaus et al. 2002) and fluctuate in abundance with seasonal water temperature from a high in February to a low in July (Wirsing et al. 2006). When sharks are abundant, dugongs sacrifice food that might otherwise be acquired in shallow waters by increasing their time spent in deeper water, where seagrass is relatively scarce but the encounter rate with sharks is lower (Wirsing et al. 2007a; Figure 2a).

Tiger sharks do not hunt shallow seagrass banks uniformly. Instead, they spend more time patrolling peripheral (edges) than internal (interiors) portions of banks (Heithaus *et al.* 2006). Dugongs foraging on shallow banks when sharks are present manifest a surprising small-scale (tens of meters) shift. Namely, they increase their relative use of edges, where encounters with sharks are more likely, and thereby leave behind interior seagrass plants that they might otherwise have harvested (Wirsing *et al.* 2007b; Figure 2b). In doing so, dugongs benefit from an improved ability to escape to the safety of deep channels, where predators are far less numerous and increased water volume confers a maneuverability advantage over attacking sharks (Heithaus *et al.* 2006) that outweighs the cost of additional predator encounters.

Dugongs also alter their fine-scale behavior at foraging locations over shallow banks. When tiger sharks are numerous, dugongs virtually abandon a profitable foragprimary prey of gray wolves in the Rocky Mountains of southern Canada and the northern US. Following the reintroduction of wolves into Yellowstone National Park in 1995 and 1996, researchers have documented behavioral effects associated with trophic cascades, whereby elk, under the risk of predation by wolves, alter their habitat use and foraging patterns, vigilance, movements, group size dynamics, and other traits (Laundré *et al.* 2001; Ripple and Beschta 2004; Creel *et al.* 2005; Hernández and Laundré 2005; Fortin *et al.* 2005). For example, when wolf packs are nearby, Yellowstone Ecosystem elk move from open grasslands – where food quality is highest – to coniferous forest cover, where encounters with wolves are less likely (Creel *et al.* 2005; Figure 2d).

Elk vulnerability to wolf predation is heightened by numerous features of the terrain, including deeply incised channels, multiple channels, oxbows, cut banks, terraces, and woody debris accumulations, each of which may cause fleeing ungulates to lose speed and maneuverability during a chase (Bibikov 1982; Bergman *et al.* 2006; Ripple and Beschta 2006). Accordingly, elk exposed to the risk of predation by wolves have been found to avoid sites near streams, where these impediments are common, at all times of the day and night (Beyer 2006), presumably to improve their ability to escape. Furthermore, after the return of wolves, elk browsing on aspen (*Populus tremuloides*) was found to be lower in the vicinity of downed logs, which could impede fleeing elk (Ripple and Beschta 2007; Figure 2e).

Elk respond to increases in predation risk with correspondingly higher vigilance rates, and this results in reduced foraging time (Laundré *et al.* 2001; Childress and Lung 2003). Thus, high levels of elk vigilance can represent a response to an amplified level of fear and the increased expectation of an attack by predators. Studies

have shown increased average female elk vigilance levels following wolf reintroduction and greater female elk vigilance levels in high wolf-density than in low wolf-density areas (Laundré et al. 2001; Childress and Lung 2003). Elk vigilance was also significantly higher near escape impediments (< 30 m) than at locations away from such impediments (Halofsky and Ripple 2008; Figure 2f). This pattern of vigilance has apparently triggered a cascade effect characterized by reduced elk browsing and taller willows (Salix sp) and aspen within Yellowstone's valley bottoms, especially where escape impediments occur in relatively close proximity to these woody species (Ripple and Beschta 2006, 2007).

Similarity between anti-predator behavior elicited by tiger sharks and wolves

Despite their shared role as top predators, large elasmobranchs (the taxonomic subclass that includes sharks) and canids have not been the subject of comparative studies. Yet, we show that the presence of tiger sharks and wolves sparks an analogous set of anti-predator behaviors in a large marine (dugong) and a large terrestrial (elk) herbivore, respectively. This close match between dugong and elk defensive behaviors suggests that predator risk effects can be transmitted through marine and terrestrial communities in a remarkably similar manner. Furthermore, the magnitude and variety of these behavioral responses underscore the strong potential for anti-predator behavior to influence patterns of prey distribution and foraging in both ecosystems, even if the intensity of predator-induced mortality (ie direct predation) is low. Anti-predator responses by dugongs and elk lie along at least three

behavioral axes, corresponding to different spatial scales (Figure 2). At the largest spatial scale, both herbivores apparently shift habitats to avoid encounters with predators when exposed to risk, with dugongs decreasing their use of shallow banks where sharks are abundant in favor of deeper water and elk moving away from open grasslands that are monitored by wolves and into the protective cover of coniferous woodlands. At an intermediate spatial scale, both prey species altered their foraging location to facilitate escape from would-be attackers, when using areas where encounters with predators were likely. Specifically, with sharks present, dugongs foraging over shallow seagrass banks increased their use of peripheral locations (edges), which provide for increased maneuver-

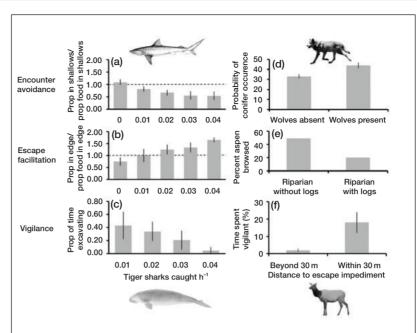


Figure 2. Manifold risk effects of tiger sharks on dugongs and gray wolves on elk. (a) As relative shark abundance (catch rate h^{-1}) increases, the proportion (prop) of dugongs foraging over shallow seagrass meadows decreases successively more than expected, based on the proportion of food (seagrass) in the shallows (dashed black line), indicating a predator-induced shift into deeper water where encounters with sharks are less likely. (Adapted from Wirsing et al. 2007a.) (b) With rising shark abundance, the proportion of foraging dugongs along the edges of shallow seagrass meadows begins to exceed that expected, based on the proportion of food at the edges (dashed black line), indicating a shift from interior portions of meadows to peripheral areas, where the probability of escape into deep water is elevated. (Adapted from Wirsing et al. 2007b.) (c) The proportion of time dugongs devote to excavation, a foraging tactic that inhibits vigilance, declines as tiger shark abundance increases. (Adapted from Wirsing et al. 2007c.) (d) When wolves are present, elk often shift from open grasslands to conifer forests (ie probability of conifer occurrence at locations of elk with GPS collars increases), possibly to decrease encounters with wolves. (Adapted from Creel et al. 2005.) (e) Elk browse more aspen at sites without downed logs (escape impediments), likely to enhance escape possibilities in case of wolf attack. (Adapted from Ripple and Beschta 2007.) (f) Elk vigilance is highest near escape impediments, likely in response to enhanced vulnerability to wolf predation. (Adapted from Halofsky and Ripple 2008.) In (a-d), bars show means and 95% confidence intervals. In (f), bars show means and standard errors.

ability and easy access to deep water. Similarly, while using areas patrolled by wolves, elk concentrated their foraging at locations away from escape impediments (eg downed logs). At a fine spatial scale (the foraging location), both herbivores apparently invest more heavily in vigilance when under increased threat of predation, with dugongs increasing their use of a foraging tactic – cropping – that enables more effective surveillance when sharks are abundant and elk increasing their use of a watchful, head-up posture when feeding near obstacles that could impede their escape. More anti-predator behavioral parallels not considered in this paper are possible; for example, elk adjust their group dynamics in response to wolf predation risk (Winnie and Creel 2007), and dugongs responding to tiger sharks may do so as well. By implication, anti-predator responses by prey in both marine and terrestrial environments can be complex, meaning that studies in either domain that neglect one or more of the kinds of responses documented here are likely to underestimate or fail to detect risk effects and, consequently, result in an incomplete understanding of the roles played by predators in ecological communities.

The multiple types of anti-predator behavior exhibited by dugongs and elk suggest that predators may indirectly affect species that serve as food for their prev (typically producers like plants, but also smaller consumers if the prey species is a carnivore) via diverse and sometimes conflicting pathways (Figure 3). That is, behavioral responses, such as encounter avoidance and enhanced vigilance, would be expected to benefit producers in areas where predators are abundant by displacing or reducing the time devoted to foraging by prey. In contrast, efforts by prey to improve their chances of escape could lead to either diminished or heightened exploitation of producers, where predators are relatively numerous, depending on the degree of spatial correlation between predator abundance and the ability of the prey species to escape attack. In Shark Bay, for example, shifts into deep water (encounter avoidance) and increased reliance on cropping (investment in vigilance) by dugongs responding to tiger sharks likely benefit shallow seagrass meadows by reducing both the number of foragers and the extent to which seagrass plants are destroyed by excavation. On the other hand, heavy use of edges (escape facilitation) by dugongs under threat of predation has mixed consequences for seagrass meadows, diminishing pressure on interior seagrass plants but intensifying herbivory along the meadow periphery (Heithaus et al. 2007).

In general, the net response of a prey individual to a predator is the product of several modes of behavioral adjustment. When these modes of adjustment have different consequences for producers, the overall nature of a predator's indirect effect on any particular producer (ie positive or negative) should be contingent upon their relative magnitude. Accordingly, we suggest that studies that compare the strength of multiple types of prey antipredator responses may facilitate prediction of whether producers subject to the indirect effects of predators are winners or losers (Schmitz *et al.* 2000).

Other examples of similarity between marine and terrestrial anti-predator behavior

Many other features of anti-predator behavior also appear to transcend the land-sea boundary. Here, we discuss three that should serve as a basis for fruitful exchange between marine and terrestrial ecologists: (1) the dependence of anti-predator behavior on prey body condition or energetic state; (2) the dependence of anti-predator behavior on prey escape mode; and (3) the influence of such behavior on community properties relative to that of consumptive predator effects (ie reduction of prey density via direct predation). Each of the following three sections compares a pair of case studies drawn from the marine and terrestrial literature to demonstrate the generality of one of these features.

Prey body condition (energetic state)

Studies from marine and terrestrial systems reveal an analogous relationship between prey body condition, or energetic state, and investment in anti-predator behavior. In Shark Bay, for example, green sea turtles (Chelonia mydas) at risk of predation by tiger sharks invest more heavily in anti-predator behavior (ie take fewer risks) as their body condition improves, spending more time foraging along the perimeter of seagrass meadows, where the quality of the plants on which they rely is reduced but escape to deeper water is easier (Heithaus et al. 2007). Similarly, common wildebeest (Connochaetes taurinus) under threat from lions (Panthera leo) and spotted hyenas (Crocuta crocuta) on the African Serengeti take greater risks when in poor condition and, as a result, succumb to predation more often than individuals in better condition (Sinclair and Arcese 1995). By implication, risk effects in both marine and terrestrial ecosystems probably work synergistically with direct predation and bottom-up forces (eg food supply) to control some prey populations, with reductions in resources triggering elevated risk-taking by energetically stressed prey individuals, heightened predation rates, and, ultimately, prey population declines (McNamara and Houston 1987; Heithaus et al. 2008). Exchanges between marine and terrestrial ecologists exploring responses to predators by prey with varying body condition (ie condition-dependent risk-taking) should facilitate a more general understanding of this synergistic process.

Prey escape mode

Behavioral responses to predators are also contingent on prey escape mode in both marine and terrestrial ecosystems (Wirsing et al. 2010). For example, like dugongs and healthy green sea turtles, Indian Ocean bottlenose dolphins (Tursiops aduncus) in Shark Bay shift toward the periphery of shallow seagrass meadows - where their escape mode (maneuvers and rapid movement into deeper water) is facilitated - when exposed to tiger shark predation risk (Heithaus et al. 2009). Pied cormorants (Phalacrocorax varius) in this system, on the other hand, fly away from sharks and therefore cannot improve their chances of escape by foraging in close proximity to deep water. Thus, they spend more time near the center of seagrass meadows, where encounters with sharks are less likely, when exposed to risk (Heithaus et al. 2009). Similarly, two sympatric prairie ungulates (white-tailed deer, Odocoileus virginianus, and mule deer, Odocoileus hemionus) in southern Alberta, Canada, show divergent spatial shifts when exposed to coyote (Canis latrans) predation risk that are explained well by differences in their escape tactics (Lingle 2002).

Specifically, white-tailed deer, which flee to escape predation, increase their use of gentle terrain that allows for maximum speed, whereas mule deer, which are slower and actively defend themselves against predators, shift onto sloped, rougher terrain where covotes are unlikely to give chase. Thus, in many systems, the nature of the indirect effect of a predator on producers (ie negative or positive) may depend in part on the escape tactic of the prev species. On open prairie terrain in Alberta, for instance, the presence of covotes probably provides a reprieve for plants consumed by mule deer, while enhancing the intensity of herbivory by white-tailed deer. Clearly, further exchanges between marine and terrestrial ecologists will help to resolve the generality of escape behavior as a driver of variability in the effects of predation risk on sympatric prey species and producers.

Indirect influence of predator risk effects

Studies in both marine and terrestrial ecosystems reveal that the indirect influence of

predator risk effects in communities can rival or exceed that of the consumptive effects of direct predation. For example, in a rocky intertidal system, Trussell et al. (2006) showed that the risk posed by predatory green crabs (Carcinus maenas) induced behavioral changes in an intermediate consumer (ie reduced rate of foraging and increased refuge use by the carnivorous gastropod Nucella lapillus), which in turn precipitated a marked (580%) increase in the abundance of a basal resource (the acorn barnacle, Semibalanus balanoides). This risk effect represented the majority (86%) of the total indirect effect (ie behavioral modification plus direct predation) of green crabs on barnacles in areas where barnacles are subject to predation by snails. Similarly, in a New England old-field ecosystem, Schmitz (1998) found that the presence of "risk spiders" (ie Pisaurina mira individuals with their mouthparts experimentally altered so they could not feed) induced a diet shift in a herbivorous grasshopper (Melanoplus femurrubrum) that in turn altered plant community characteristics (diversity and productivity). Replacement of these "risk spiders" with "predation spiders" capable of killing prev did not alter grasshopper density and had no measurable effect on this indirect relationship, suggesting that it was driven entirely by changes in prey behavior (ie a risk effect).

Conclusions

Predator risk effects have long been a popular topic of study and are now widely recognized as an important structuring process in ecological communities (Werner

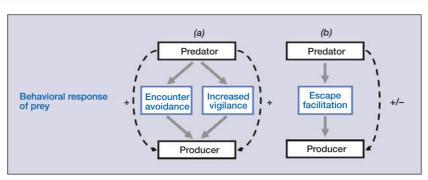


Figure 3. Conceptual model of potential trophic cascades, showing indirect effects of a predator (dashed arrows) on a producer (eg a plant) that are transmitted by three different types of prey anti-predator behavior (highlighted in blue). Gray arrows signify direct effects, including predator-induced behavioral adjustments by prey and changes in foraging pressure imposed by prey on producers. In a landscape where hunting pressure by a predator species varies spatially, heavy hunting activity in any particular area could indirectly benefit producers by eliciting encounter avoidance and increased vigilance (a) and, as a result, reduced foraging by prey. Selection for areas facilitating escape by prey, however, could either increase or decrease prey density and foraging intensity in heavily hunted areas, depending on the degree of spatial correlation between predator hunting activity and the effectiveness of the prey's escape tactic. Consequently, the indirect effect of a predator on producers in heavily hunted areas that is transmitted by prey escape facilitation may be positive or negative (b). The net indirect impact of a predator on producers in areas with high predator hunting activity is a function of the relative strength and interaction of these three types of prey behavioral responses.

and Peacor 2003; Ripple and Beschta 2004; Schmitz *et al.* 2004; Preisser *et al.* 2005; Wirsing *et al.* 2008), but our understanding of the factors governing their strength and nature in particular cases remains incomplete (Creel and Christianson 2008; Heithaus *et al.* 2008). An improved understanding of risk effects is crucial if we are to better explain the organization of communities and more reliably predict the consequences of predator loss or restoration for ecosystem dynamics.

Our comparison of anti-predator behavior evoked by tiger sharks and gray wolves reveals that prey behavioral responses to danger can fall along multiple axes (encounter avoidance, escape facilitation, increased vigilance), irrespective of ecosystem. Evidence from other studies suggests that these three behavioral axes may characterize the anti-predator responses of prey in a wide variety of systems. For example, bottlenose dolphins in Shark Bay not only facilitate their probability of escape by foraging along the perimeter of seagrass meadows, as mentioned above, but also avoid encountering tiger sharks by using deep water (Heithaus and Dill 2002) and reduce their use of a foraging tactic than inhibits vigilance (bottom grubbing; Sargeant et al. 2007) when at risk. Similarly, redshanks (Tringa totanus) generally avoid their predators but employ flocking and vigilance to enhance their probability of escape and detecting an attack, respectively, when exposed to the threat of predation (Cresswell 1994; Sansom et al. 2009). By implication, failure to account for the multifaceted nature of anti-predator behavior could lead to an underestimation of the role of risk effects, erroneous conclusions about the consequences of changes to predator populations for ecosystem properties, and an increased likelihood of mismanagement. We therefore recommend that studies of risk effects should feature a design capable of capturing multiple forms of anti-predator behavior.

Thus far, we have sought to highlight the value of "cross-pollinating" studies of risk effects in marine and terrestrial systems. Importantly, a communication gap exists between ecologists working in these two ecosystems and those exploring freshwater aquatic systems as well (Menge *et al.* 2009). Given the seminal work that has been conducted on risk effects in freshwater environments (eg Peacor and Werner 2001), we suggest that efforts to bridge this divide should also promote an improved understanding of risk effects and more effective predator conservation.

Finally, there are many other themes on which either marine or terrestrial ecologists continue to focus heavily and that have general applicability. For example, marine ecologists have advanced our understanding of whole-ecosystem dynamics with trophic (feeding) network analyses that are little used by their terrestrial counterparts (Raffaelli *et al.* 2005). Terrestrial ecologists have advanced our understanding of the relationship between species diversity and ecosystem properties to a greater extent than have marine ecologists (Raffaelli *et al.* 2005). We hope that the comparative exercise presented here will promote increased communication between marine and terrestrial researchers studying these and other topics that transcend ecosystem boundaries.

Acknowledgements

This paper owes much to AJW's collaboration with M Heithaus and L Dill in Shark Bay, Australia, and to WJR's collaboration with R Beschta and J Halofsky in Yellowstone National Park, Wyoming, USA. Artwork in Figure 2 was provided by L Marshall (tiger shark), P Folkens (dugong), and S Arbogast (gray wolf and elk). Photographs were provided by N Hammerschlag, M Heithaus, and Yellowstone National Park. The authors thank C Eisenberg, S Lima, D Raper, and S Wasser for helpful comments. Funding for this review was provided in part by the National Science Foundation (grant #OCE0526065). This paper is contribution number 43 of the Shark Bay Ecosystem Research Project (www.SBERP.org).

References

- Bergman EJ, Garrott RA, Creel S, *et al.* 2006. Assessment of prey vulnerability through analysis of wolf movements and kill sites. *Ecol Appl* **16**: 273–84.
- Beyer HL. 2006. Wolves, elk and willow on Yellowstone National Park's northern range (MS thesis). Edmonton, Canada: University of Alberta.
- Bibikov DI. 1982. Wolf ecology and management in the USSR. In: Harrington FJ and Paquet PC (Eds). Wolves of the world: perspectives of behavior, ecology, and conservation. Park Ridge, NJ: Noyes Publications.

- Chase JM. 2000. Are there real differences among aquatic and terrestrial food webs? *Trends Ecol Evol* **15**: 412–15.
- Childress MJ and Lung MA. 2003. Predation risk, gender and the group size effect: does elk vigilance depend upon the behaviour of conspecifics? Anim Behav 66: 389–98.
- Cole JJ. 2005. Communication between terrestrial and marine ecologists: loud, sometimes abrasive, but healthy and occasionally useful. *Mar Ecol-Prog Ser* **304**: 272–74.
- Creel S and Christianson D. 2008. Relationships between direct predation and risk effects. *Trends Ecol Evol* 23: 194–201.
- Creel S, Winnie Jr J, Maxwell B, *et al.* 2005. Elk alter habitat selection as an antipredator response to wolves. *Ecology* **86**: 3387–97.
- Cresswell W. 1994. Flocking is an effective anti-predation strategy in redshanks, *Tringa totanus*. Anim Behav **47**: 433–42.
- Duarte CM. 2007. Marine ecology warms up to theory. *Trends Ecol Evol* **22**: 331–33.
- Fortin D, Beyer HL, Boyce MS, et al. 2005. Wolves influence elk movements: behavior shapes a trophic cascade in Yellowstone National Park. Ecology 86: 1320–30.
- Gales N, McCauley RD, Lanyon J, et al. 2004. Change in abundance of dugongs in Shark Bay, Ningaloo and Exmouth Gulf, Western Australia: evidence for large-scale migration. Wildlife Res **31**: 283–90.
- Halley JM. 2005. Comparing aquatic and terrestrial variability: at what scale do ecologists communicate? *Mar Ecol-Prog Ser* **304**: 274–80.
- Halofsky JS and Ripple WJ. 2008. Fine-scale predation risk on elk after wolf reintroduction in Yellowstone National Park, USA. *Oecologia* **155**: 869–77.
- Heithaus MR and Dill LM. 2002. Food availability and tiger shark predation risk influence bottlenose dolphin habitat use. *Ecology* 83: 480–91.
- Heithaus MR, Dill LM, Marshall GJ, et al. 2002. Habitat use and foraging behavior of tiger sharks (*Galeocerdo cuvier*) in a subtropical seagrass ecosystem. Mar Biol 140: 237–48.
- Heithaus MR, Frid A, Wirsing AJ, et al. 2008. Predicting ecological consequences of marine top predator declines. Trends Ecol Evol 23: 202–10.
- Heithaus MR, Frid A, Wirsing AJ, *et al.* 2007. State-dependent risk-taking by green sea turtles mediates top-down effects of tiger shark intimidation in a marine ecosystem. *J Anim Ecol* **76**: 837–44.
- Heithaus MR, Hamilton IM, Wirsing AJ, *et al.* 2006. Validation of a randomization procedure to assess animal habitat preferences: microhabitat use of tiger sharks in a seagrass ecosystem. *J Anim Ecol* **75**: 666–76.
- Heithaus MR, Wirsing AJ, Burkholder D, *et al.* 2009. Towards a predictive framework for predator risk effects: the interaction of landscape features and prey escape tactics. *J Anim Ecol* **78**: 556–62.
- Hernández L and Laundré JW. 2005. Foraging in the landscape of fear and its implications for habitat use and diet quality of elk and bison. *Wildlife Biol* 11: 215–20.
- Laundré JW, Hernández L, and Altendorf KB. 2001. Wolves, elk, and bison: reestablishing the "landscape of fear" in Yellowstone National Park, USA. *Can J Zool* **79**: 1401–09.
- Lingle S. 2002. Coyote predation and habitat segregation of whitetailed deer and mule deer. *Ecology* 83: 2037–48.
- McNamara JM and Houston AI. 1987. Starvation and predation as factors limiting population size. *Ecology* **68**: 1515–19.
- Menge BA, Chan F, Dudas S, *et al.* 2009. Do terrestrial ecologists ignore aquatic literature? *Front Ecol Environ* **7**: 182–83.
- Peacor SD and Werner EE. 2001. The contribution of trait-mediated indirect effects to the net effects of a predator. *P Natl Acad Sci USA* **98**: 3904–08.
- Peckarsky BL, Abrams PA, Bolnick DL, et al. 2008. Revisiting the

classics: considering nonconsumptive effects in textbook examples of predator–prey interactions. *Ecology* **89**: 2416–25.

- Preisser EL, Bolnick DI, and Bernard MF. 2005. Scared to death? The effects of intimidation and consumption in predator–prey interactions. *Ecology* 86: 501–09.
- Raffaelli D, Solan M, and Webb TJ. 2005. Do marine and terrestrial ecologists do it differently? *Mar Ecol-Prog Ser* **304**: 283–89.
- Ripple WJ and Beschta RL. 2007. Restoring Yellowstone's aspen with wolves. *Biol Conserv* 138: 514–19.
- Ripple WJ and Beschta RL. 2006. Linking wolves to willows via risk-sensitive foraging by ungulates in the northern Yellowstone ecosystem. *Forest Ecol Manag* **230**: 96–106.
- Ripple WJ and Beschta RL. 2004. Wolves and the ecology of fear: can predation risk structure ecosystems? *BioScience* 54: 755–66.
- Sansom A, Lind J, and Cresswell W. 2009. Individual behavior and survival: the roles of predator avoidance, foraging success, and vigilance. *Behav Ecol* 20: 1168–74.
- Sargeant BL, Wirsing AJ, Heithaus MR, et al. 2007. Can environmental heterogeneity explain individual foraging variation in wild bottlenose dolphins (*Tursiops sp*)? Behav Ecol Sociobiol 61: 679–88.
- Schmitz OJ. 1998. Direct and indirect effects of predation and predation risk in old-field interaction webs. *Am Nat* 151: 327–42.
- Schmitz OJ, Hamback PA, and Beckerman AP. 2000. Trophic cascades in terrestrial systems: a review of the effects of carnivore removals on plants. *Am Nat* **155**: 141–53.
- Schmitz OJ, Krivan V, and Ovadia O. 2004. Trophic cascades: the primacy of trait-mediated indirect interactions. Ecol Lett 7: 153–63.
- Sinclair ARE and Arcese R. 1995. Population consequences of predation-sensitive foraging: the Serengeti wildebeest. *Ecology* 76: 882–91.

Steele JH. 1991. Can ecological theory cross the land-sea bound-

© The Ecological Society of America

ary? J Theor Biol 153: 425–36.

- Terborgh J and Estes JA (Eds). 2010. Trophic cascades. Washington, DC: Island Press.
- Trussell GC, Ewanchuk PJ, and Matassa CM. 2006. Habitat effects on the relative importance of trait- and density-mediated indirect interactions. *Ecol Lett* **9**: 1245–52.
- Werner EE and Peacor SD. 2003. A review of trait-mediated indirect interactions in ecological communities. *Ecology* 84: 1083–1100.
- Winnie Jr J and Creel S. 2007. Sex-specific behavioural responses of elk to spatial and temporal variation in the threat of wolf predation. *Anim Behav* **73**: 215–25.
- Wirsing AJ, Cameron KE, and Heithaus MR. 2010. Spatial responses to predators vary with prey escape mode. *Anim Behav* **79**: 531–37.
- Wirsing AJ, Heithaus MR, and Dill LM. 2007a. Fear factor: do dugongs (Dugong dugon) trade food for safety from tiger sharks (Galeocerdo cuvier)? Oecologia 153: 1031–40.
- Wirsing AJ, Heithaus MR, and Dill LM. 2007b. Living on the edge: dugongs prefer to forage in microhabitats allowing for escape from rather than avoidance of predators. *Anim Behav* 74: 93–101.
- Wirsing AJ, Heithaus MR, and Dill LM. 2007c. Can you dig it? Use of excavation, a risky foraging tactic, by dugongs is sensitive to predation danger. *Anim Behav* **74**: 1085–91.
- Wirsing AJ, Heithaus MR, and Dill LM. 2006. Tiger shark (*Galeocerdo cuvier*) abundance and growth in a subtropical embayment: evidence from 7 years of standardized fishing effort. *Mar Biol* **149**: 961–68.
- Wirsing AJ, Heithaus MR, Frid A, *et al.* 2008. Seascapes of fear: evaluating sublethal predator effects experienced and generated by marine mammals. *Mar Mammal Sci* 24: 1–15.

Associate Professor/Professor (Tenured)

Ruth Spaniol Endowed Chair of Natural Resources Department of Forest Ecosystems and Society, Oregon State University Posting # 0007661

Oregon State University's Department of Forest Ecosystems and Society invites applications for a full-time (1.0 FTE), 12-month, tenured position to serve as the Ruth Spaniol Chair of Natural Resources in the Department of Forest Ecosystems and Society. The appointment will be at the rank of Associate or Full Professor. Salary is competitive and commensurate with education and experience. The anticipated start date is January 1, 2012.

We seek a colleague who will complement and enhance the College's reputation for excellence in research, undergraduate and graduate education, public education, and outreach. The successful candidate will conduct research in any area of ecosystem science broadly defined, including social science and humanities as applied to ecosystems. Teaching activities will include quality instruction in undergraduate and graduate courses covering the area of expertise of the successful applicant. S/he will be recognized at the national and international level for excellence in research sufficient to warrant an appointment at the rank of Associate or Full Professor.

The successful candidate will serve as the executive lead for one funding cycle (6 years) of the H.J. Andrews Long-Term Ecological Research (LTER) Program. The successful candidate must have a PhD in Ecology, Forest Science, Wildlife or Fisheries Biology, Sociology, Anthropology, Philosophy, Soil Science, Atmospheric Science, Geosciences or other field, with at least five years of experience focusing on Ecosystem Science broadly defined. A demonstrated ability to promote, organize, and inspire multiple diverse, interdisciplinary groups in sustained long-term cooperative efforts is required. Abilities to conduct and lead independent research and to work as part of an interdisciplinary team are essential. The candidate must demonstrate excellence in teaching and mentoring at the undergraduate and graduate levels. A commitment to enhancing diversity in academic environments is required.

The successful candidate will demonstrate the ability to successfully lead funding efforts with the National Science Foundation and other competitive programs. Familiarity with the H.J. Andrews Experimental Forest LTER Program, and experience working in or securing funding for programs within or closely related to the Long Term Ecological Research Network, are preferred. Candidates are preferred whose research has an interdisciplinary focus uniting ecology and the social sciences, or a demonstrated commitment to science-humanities interactions. The successful candidate will preferably possess strong organizational and communication skills, excellent interpersonal skills, the ability to work effectively with many types of personalities, and strong leadership skills.

Oregon State University's College of Forestry has been educating forest resource professionals, educators, and scientists for more than a century. The College has earned a reputation as a world-class center of teaching and learning about forests and related resources. Scientists at the College of Forestry conduct research on a wide range of topics in the disciplines of biology, botany, ecology, hydrology, engineering, forest management, manufacturing and marketing of wood products, the social sciences, wood chemistry and physiology, and many others. The College operates about 14,000 acres of College Forests in Corvallis and surrounding areas.

The College offers three undergraduate degrees (Forest Management, Natural Resources, Forest Engineering and Renewable Materials) and three graduate degrees (Forest Ecosystems and Society, Sustainable Forest Management, and Wood Science and Engineering). The College collaborates with other academic units at OSU to deliver graduate degrees in Natural Resources, Applied Economics, and Water Resources. All together the College hosts some 140 graduate and almost 780 undergraduate students.

Application procedure: To view the posting and apply, go to http://oregonstate.edu/jobs and search for posting #0007661. When applying, applicants will be required to upload the following documents: 1) a Curriculum vitae 2) a letter summarizing qualifications for this position 3) Statements of research and teaching interests (if not included in the cover letter) 4) Names and contact information for three professional references (if not included in the Curriculum vitae).

For additional information: Contact John Bliss, Search Committee Chair, Department of Forest Ecosystems and Society, 332 Richardson Hall, Oregon State University, Corvallis, OR, 97331. Email: john.bliss@oregonstate.edu.

For questions regarding the application process, contact: Jeannette Harper (jeannette.harper@oregonstate.edu; 541-737-6554). OSU is an AA/EOE

