THE SUCCESSFUL PREDICTION OF THE EXTRASOLAR PLANET HD 74156d

RORY BARNES, KRZYSZTOF GOŹDZIEWSKI, AND SEAN N. RAYMOND^{3,4}
Received 2008 March 19; accepted 2008 April 28; published 2008 May 14

ABSTRACT

Most of the first-discovered extrasolar multiplanet systems were found to lie close to dynamically unstable configurations. However, a few observed multiplanet systems (e.g., HD 74156) did not show this trait. Those systems could share this property if they contain an additional planet in between those that are known. Previous investigations identified the properties of hypothetical planets that would place these systems near instability. The hypothetical planet in HD 74156 was expected to have a mass about equal to that of Saturn, a semimajor axis between 0.9 and 1.4 AU, and an eccentricity less than 0.2. HD 74156d, a planet with a mass of 1.3 Saturn masses at 1.04 AU with an eccentricity of 0.25, was recently announced. We have reanalyzed all published data on this system in order to place tighter constraints on the properties of the new planet. We find two possible orbits for this planet, one close to that already identified and another (with a slightly better fit to the data) at ~0.89 AU. We also review the current status of other planet predictions, discuss the observed single-planet systems, and suggest other systems which may contain planets in between those that are already known. The confirmation of the existence of HD 74156d suggests that planet formation is an efficient process, and planetary systems should typically contain many planets.

Subject headings: methods: n-body simulations — planetary systems — stars: individual (HD 74156)

1. INTRODUCTION

The detection of extrasolar planets has provided an unprecedented opportunity to test models of planet formation. One such model is the "packed planetary systems" (PPS) hypothesis (Barnes & Raymond 2004, hereafter BR04; Raymond & Barnes 2005, hereafter RB05; Raymond et al. 2006; Barnes & Greenberg 2007; see also Barnes & Quinn 2001, 2004) which posits that, between the innermost and outermost giant planets, planetary systems formed such that they were filled to capacity; an additional planet would create an unstable system. Other investigations gave consistent results (e.g., Rivera & Lissauer 2000; Bois et al. 2003; Goździewski & Migaszewski 2006). These analyses were grounded in considerable theoretical work to examine the (in)stability of planetary systems (e.g., Chambers et al. 1996; Weidenschilling & Marzari 1996; Lin & Ida 1997).

The PPS hypothesis was suggested because five of the first six known extrasolar multiplanet systems showed evidence for packing: v And (Butler et al. 1999), 47 UMa (Fischer et al. 2002), GJ 876 (Marcy et al. 2001b), HD 82943 (Mayor et al. 2004), and HD 168443 (Marcy et al. 2001a) were packed (Barnes & Quinn 2001, 2004; BR04), but HD 74156 (Naef et al. 2004) was not. This high frequency of packing suggests that it must be a common feature of planetary systems. The PPS hypothesis takes this suggestion a step farther and proposes that all planetary systems have tended to form dynamically full.

For the PPS model to be correct, then, seemingly nonpacked systems require at least one additional planet to fill them up. This conjecture led BR04 and RB05 to search for stable regions in between known planets in several systems, including HD 74156. These investigations presumed that, by identifying a stable region in between the known planets, it would be possible

to predict the mass and orbit of a previously unknown planet. BR04 explained the reasons to expect additional planets and outlined how to predict planets through numerical simulations of test particles. RB05 then placed massive companions in the gaps identified in BR04 in order to predict the likely orbital elements of planets that could be detected. Note that BR04 used the initially reported orbital elements and found that HD 74156 was packed. RB05 used the revised orbits, published in Naef et al. (2004), and found the system was not packed.

An additional planet would require a mass and orbit that guaranteed dynamical stability for the age of the system. The greatest difficulty with such an analysis is that the size of the stable zone and the mass of the hypothetical planet are degenerate; lower mass planets have a wider stable zone, larger planets have a narrower zone. In order to estimate the mass, RB05 considered the mass of the two known planets. As both these planets are larger than Jupiter (2 and 8 Jupiter masses), a planet in between the two would also need to be large in order for the protoplanetary disk to have a plausible surface density profile (e.g., a power law). At the same time, the mass would have to be small enough to have avoided detection by the initial observations. In order to help quantify the predicted mass of the hypothetical planets, RB05 considered Saturn-mass, Jupitermass, and 10-Jupiter-mass objects. They found the HD 74156 system had an 80% probability of being able to support a Saturn-mass planet, a 40% probability for a Jupiter-mass planet, and a 10% probability for a 10-Jupiter-mass planet. The larger masses would likely have been detected previously, so RB05 settled on a Saturn mass as the likely mass of the putative companion.

Bean et al. (2008) discovered HD 74156d, an extrasolar planet with a mass 40% greater than Saturn, at 1.04 AU with an eccentricity of 0.25. This planet is consistent with the PPS model: RB05 predicted a Saturn-mass planet with semimajor axis a in the range 0.9 AU $\leq a \leq$ 1.4 AU and eccentricity e in the range $0 \leq e \leq$ 0.2. Here we reanalyze all available data for HD 74156 (§ 2), discuss the current status of the PPS model in § 3, and draw general conclusions in § 4.

¹ Lunar and Planetary Laboratory, University of Arizona, Tucson, AZ 85721; rory@lpl.arizona.edu.

² Toruń Centre for Astronomy, N. Copernicus University, Toruń, Poland.

³ NASA Postdoctoral Program Fellow.

⁴ Center for Astrophysics and Space Astronomy, University of Colorado, Boulder, CO 80309.

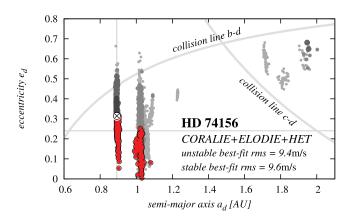


Fig. 1.—Fit parameters of the coplanar Newtonian model to the data published in Naef et al. (2004) and Bean et al. (2008). Osculating elements at the epoch of the first observation are projected onto the (a_d, e_d) -plane. Gray curves are the collision lines of the orbits computed with the elements of the innermost and the outermost companions fixed at their best fit values. The best-fit solution (fit 1) is marked by the intersection of the horizontal and vertical lines. For reference, the best-fit (unstable) configuration is marked with a white crossed circle. Light-gray circles are for fits with(χ^2_{ν})^{1/2} < 1.35 (an rms limit of ~10 m s⁻¹). Darker gray circles are for solutions with $(\chi^2_{\nu})^{1/2} < 1.33$ and $(\chi^2_{\nu})^{1/2} < 1.31$, respectively. Stable fits are marked with red circles.

2. THE ORBIT OF HD 74156d

The best-fit orbits published by Bean et al. (2008) for the planets orbiting HD 74156 are actually unstable on $\sim 10^5$ yr timescales. The instability arises due to strong gravitational interactions resulting from close approaches between the inner two planets, b and d. In this section we consider all published observations and identify four plausible stable fits to the data.

Currently, all published radial velocity (RV) data for HD 74156 appear in papers by Naef et al. (2004) (51 observations gathered with the ELODIE spectrometer with a mean dispersion of 12.7 m s⁻¹, and 44 measurements with CORALIE with a mean dispersion of 8.5 m s⁻¹), and in Bean et al. (2008), who published 82 precision measurements from the Hobby-Eberly Telescope (HET), with mean dispersion of 2.7 m s⁻¹. The combined data set covers ~9.33 yr. We binned a few measurements in the CORALIE and ELODIE data sets which were done during one night. We also shifted ELODIE and CORALIE observations with respect to the mean RV in both set. We rescaled data errors by adding jitter of 4 m s⁻¹ in quadrature. In all calculations, we adopted the mass of the parent star to be 1.24 M_{\odot} , following Naef et al. (2004). This procedure is slightly different from (but consistent with) that in Bean et al. (2008).

First, we searched for the best Keplerian fits to the combined data set with the hybrid optimization code (Goździewski & Migaszewski 2006) relying on the genetic algorithm (Charbonneau 1995). Because the number of planets in the system is unknown, we considered models with two, three, and four planets. The so-called velocity offsets of the telescopes are the free parameters in the model. Hence, the *N*-planet model depends on 5N + 3 primary parameters, i.e., tuples (K, P, e, ω, τ) comprising velocity amplitude K in m s⁻¹, orbital period P in days, eccentricity, longitude of pericenter ω in degrees, and time of periastron passage τ in JD - 2,450,000 for each planet, as well as the offsets. The fit quality is measured in terms of reduced $(\chi_{\nu}^2)^{1/2}$ and an rms.

The best fit to the two-planet model yields $(\chi_{\nu}^2)^{1/2} = 1.63$ and an rms = 11.5 m s⁻¹. The four-planet model could not

 $\label{table 1} TABLE~1$ Best-Fit Orbits and Masses for the Planets of HD 74156

Fit	Planet	$m \ (M_{\rm Jup})$	a (AU)	e	ω (deg)	$M(T_0)$ (deg)
1	b	1.847	0.292	0.635	175.32	210.90
	d	0.396	0.892	0.240	226.50	334.00
	c	7.774	3.822	0.361	272.66	328.06
2	b	1.847	0.292	0.629	176.45	211.64
	d	0.412	1.023	0.227	191.81	67.51
	c	7.995	3.848	0.426	262.17	340.20
3ª	b	1.882	0.292	0.640	175.37	210.88
	d	0.407	0.893	0.281	228.76	334.81
	c	7.830	3.818	0.363	272.364	327.39
4 ^a	b	1.882	0.292	0.635	176.20	211.55
	d	0.409	1.022	0.262	177.66	78.73
	c	8.176	3.853	0.427	261.25	341.43

^a All planets in this fit have an inclination of 80°.

converge on any solution in which the RV contribution from all planets exceeded the mean uncertainty of the measurements (assuming detectable masses), and therefore could not produce any reasonable fit to the data. However, as we will see below, the three-planet model gives statistically better fits to the data, so we will focus on it.

We found that the best three-planet fit yields $(\chi^2_{\nu})^{1/2} = 1.28$ and drops the rms to 9.4 m s⁻¹, which represent a significant improvement over those of the two-planet fit. The three-planet fit, given in terms of parameter tuples, is the following: (113.296, 51.641, 0.640, 175.318, 1671.231) for planet b, (13.226, 277.378, 0.351, 294.266, 4221.105) for the new planet d, and (108.5127, 2433.177, 0.331, 275.455, 3497.965) for planet c. The velocity offsets are (-2.94, 3.66, -6.01) m s⁻¹ for ELODIE, CORALIE, and HET, respectively. Curiously, the period of the new planet d is ~277 days, and is significantly different from the best-fit solution quoted in Bean et al. (2008), who report $P_a = 347$ days. This discrepancy most likely results from our different handling of the errors, as well as the inclusion of 10 additional data points. However, we also find a similar local minimum at $P_d = 349$ days (close to the fit in Bean et al. 2008), as well as $P_d = 900$ days, but with large e_d (0.6).

Because e_d can reach large values in the Keplerian fit we cannot assume that the best-fit configurations are dynamically stable. To account for the mutual interactions and test for stability, the ensemble of Keplerian solutions has been used as initial conditions in an N-body model (Laughlin & Chambers 2001). The Keplerian fits are not a good representation of the system because they lead to significant degradation of $(\chi_{\nu}^2)^{1/2}$. Hence, we refined these Keplerian fits to account for the mutual interactions. In addition, we tested formal stability (as understood through chaotic or quasi-periodic character of orbital configurations) of these refined solutions with MEGNO (Cincotta & Simó 2000; Cincotta et al. 2003; Goździewski & Maciejewski 2001). MEGNO has been computed over 3 × 10⁴ orbital periods of the outermost planet which is long enough to account for the destabilizing influence of short-term mean motion resonances.

The dynamical analysis reveals two narrow strips of dominant solutions around $a_d = 0.89$ AU ["fit 1," $(\chi_p^2)^{1/2} = 1.30$ with rms 9.55 m s⁻¹] and 1.02 AU ["fit 2," $(\chi_p^2)^{1/2} = 1.32$ with rms 9.58 m s⁻¹] (see Fig. 1), with some hint of a solution around 2 AU. These are the Newtonian fits to the data. Table 1 presents these two fits, where m is mass, M is the mean anomaly, and T_0 is the epoch of the first observation, JD 2,445,823.5570. To be certain that the MEGNO signature is

well time-calibrated (in the sense that it will identify instabilities generated by strong mean motion resonances), we integrated the best 16 solutions with the Bulirsh-Stoer integrator from the MERCURY package (Chambers 1999) over 100 Myr each. All survived without any noticeable change of the regular character. Figure 2 shows stable and chaotic regions near the two best stable fits.

Finally, we tried to estimate a limit for the inclination of the three-planet system. We selected a sample of 200 Newtonian solutions from the previous search. For each fit we increased the system's inclination in steps of 1° and then refined this fit with the Levenberg-Marquart scheme. Simultaneously, we also tested the stability of these fits with MEGNO. Obviously, the inclination of the system is unconstrained. Overall, the *N*-body model does not improve the formal $(\chi_{\nu}^2)^{1/2}$ of the Keplerian fit, but it is important for the dynamical analysis and for finding stable configurations. Moreover, the stable fits can be found down to $i \sim 40^\circ$ with simultaneous rough scaling with the masses by the Doppler factor $f = 1/\sin i$. We also note that the border of stable motions for e_d is at ~ 0.3 . Still, fits with $a_d \sim 0.89$ AU ["fit 3," $(\chi_{\nu}^2)^{1/2} = 1.30$ with rms 9.6 m s⁻¹] yield a slightly smaller $(\chi_{\nu}^2)^{1/2}$ than solutions with $a_d \sim 1.02$ AU ("fit 4," $(\chi_{\nu}^2)^{1/2} = 1.31$ with rms 9.66 m s⁻¹).

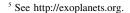
RB05 predicted that a Saturn-mass planet was most likely to be discovered in the range 0.9 AU $\leq a \leq 1.4$ AU, and $0 \leq e \leq 0.2$. The four most likely fits identified by this analysis show that the prediction of the PPS model has been borne out. HD 74156d is the first extrasolar planet to have its mass and orbit predicted. Fits 1 and 3 have the same $(\chi_{\nu}^2)^{1/2}$ value, but Fit 1 has a slightly smaller rms, so it should be considered the best overall fit to the observations.

3. DISCUSSION

In addition to HD 74156, similar predictions of new planets had been made for the systems 55 Cnc, HD 37124, and HD 38529 by BR04 and RB05. Subsequently, the orbital architectures of three of these four systems have been updated in ways that are consistent with the PPS picture.

A fifth planet was recently discovered in orbit about 55 Cnc in the stable zone identified in BR04 and RB05 (Fischer et al. 2008). This new planet, 55 Cnc f, is at the inner edge of the stable zone, and is consequently packed in with the inner three. 55 Cnc f is therefore also consistent with the PPS model. However, there is still room for additional planets in this system (Raymond & Barnes 2008). The HD 37124 planetary system was revised from two to three planets, on orbits markedly different from the initially announced configuration (Vogt et al. 2005; see also Goździewski et al. 2008). The current best-fit orbits of the planets in HD 37124 (Goździewski et al. 2008) suggest that the system is packed and is therefore also consistent with the PPS model. The final system considered in BR04 and RB05, HD 38529, has yet to produce another planet, but the observations presented in Moro-Martín et al. (2007) suggest there is no observational evidence for or against an additional planet in HD 38529.

The nature of the single-planet systems appears at odds with the PPS model. About 85% of known exoplanets are currently observed to be the sole companion of their host star.⁵ If the PPS hypothesis is to be believed, then we would naturally expect that planetary systems should all be multiple. There are three possible explanations for the current observations of sin-



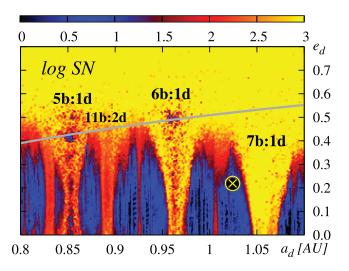


FIG. 2.—Dynamical map for configurations near fit 2 in terms of the spectral number log (SN) (Michtchenko & Ferraz-Mello 2001a). The character of the solutions is color-coded: yellow means chaotic systems and black means regular systems. Fit 2 is marked with a crossed circle. Most significant mean motion resonances between the two innermost planets are labeled.

gle-planet systems in the context of the PPS hypothesis: (1) the orbits of additional companions have not been robustly detected yet, (2) the additional planets are too small to be detected, and/or (3) the additional planets have significant inclinations. Wright et al. (2007) find that at least 30% of singleplanet systems show evidence of additional companions. Therefore it may be that, as more data are obtained, the fraction of single-planet systems will drop precipitously. Another possibility stems from the observed distribution of planet masses, which rises steeply at low mass (Marcy et al. 2005). This result implies that many planets may lie in these gaps, but surveys lack the precision to detect them. A third possibility is that mutual inclinations could be significant, resulting in only one detectable planet. For example, Marzari & Weidenschilling (2002) showed that scattering can pump up inclinations to large values while simultaneously increasing eccentricities. Therefore it may be that some systems appear to have only one planet because the other planets are too inclined to the line of sight to be detected by radial velocity surveys.

In addition to packed exoplanet systems, numerical experiments testing the stability of the giant planets in our solar system suggest that they, too, are packed (e.g., Varadi et al. 1999; Michtchenko & Ferraz-Mello 2001b; Barnes & Quinn 2004). The apparently high frequency of packed giant planet systems naturally motivates research to identify more planets in stable locations. Stability analyses show that several systems stand out as nonpacked. A simple method to determine the proximity to dynamical instability, β , is described in Barnes & Greenberg (2007) based on the concept of "Hill stability" (Marchal & Bozis 1982; Gladman 1993). In Barnes & Greenberg's formulation, the stability boundary lies at $\beta = 1$, and stable systems require $\beta > 1$, except in the case of mean motion resonances (note that numerical analyses of these systems do suggest that they, too, are packed [Goździewski & Maciejewski 2001; Barnes & Quinn 2004; Barnes & Greenberg 2007]). Barnes & Greenberg (2007) estimated that when $\beta > 2$, the system may contain an additional planet, but more work is needed to verify this possibility.

Several two-planet systems are known with β -values greater than 2 (note that HD 38529 has a β -value of 2.07). HD 217107

(Vogt et al. 2005) has a β -value of 7.1, HD 68988 (Wright et al. 2007) has $\beta = 12.5$ and HD 187123 (Wright et al. 2007) has $\beta = 15.3$. These systems have gaps that are probably large enough to contain multiple additional companions. We also note, however, that the outer companions of the latter two systems have orbits which are poorly constrained. In addition, the inner planets have been tidally circularized (Rasio et al. 1996) and consequently may have formed with significantly larger values of e and a (Jackson et al. 2008). It may be many years before the known planets' orbits are measured with significant precision, let alone unknown companions are detected.

4. CONCLUSIONS

The correct prediction of the mass and orbit of HD 74156d is a major step forward in our understanding of the nature of exoplanets. It also represents the first successful prediction of the mass and orbit of a planet since Neptune was predicted independently by LeVerrier and Adams in the 1840s. Although their approach was markedly different than that of BR04 and RB05, both predictions relied on the dynamical properties of other planets in the system.

As mentioned in § 1, of the first six multiple extrasolar planet systems detected, only HD 74156 appeared to not be dynamically packed. The detection of planet d by Bean et al. (2008), and its confirmation presented in § 2, now means that the first six multiplanet systems to be detected were packed. Although there may be some bias toward detecting packed systems because radial velocity surveys are more likely to find planets close to their host star, HD 74156d was a difficult planet to

detect because of its low mass. Therefore its detection is a strong indicator that most, if not all, multiple-planet systems are dynamically packed. But, of course, future observations will ultimately reject or confirm the PPS theory. We encourage observers to focus on HD 38529, HD 217107, HD 68988, and HD 187123 in order to determine whether additional companions lay between the two that are known. Furthermore, additional companions need to be detected in one-planet systems.

We also encourage future work to continue to explore mechanisms which may lead to packed planetary systems. It could be that packing is a natural consequence of planet formation (Laskar 2000; Scardigli 2007). One such model is the dynamical relaxation of planets in a damped medium (Adams & Laughlin 2003), but more work is needed to verify this possibility.

The detection of HD 74156d suggests that planet formation is an efficient process and that planets may be common. We have suggested several systems which are important litmus tests for the PPS theory. We also encourage programs aimed at detecting astrometric signals from planets that have been detected by radial velocity surveys.

R. B. acknowledges support from NASA's PG&G grant NNG05GH65G and TPFFS grant 811073.02.07.01.15. K. G. is supported by the Polish Ministry of Sciences and Education, grant 1P03D-021-29. S. N. R. was supported by an appointment to the NASA Postdoctoral Program at the University of Colorado Astrobiology Center, administered by Oak Ridge Associated Universities through a contract with NASA. We thank Barbara McArthur, Jacob Bean, Fritz Benedict, Steven Soter, Thomas Quinn, Chris Laws, and Richard Greenberg for helpful discussions.

REFERENCES

Adams, F. C., & Laughlin, G. 2003, Icarus, 163, 290 Barnes, R., & Greenberg, R. 2007, ApJ, 665, L67 Barnes, R., & Quinn, T. R. 2001, ApJ, 550, 884 2004, ApJ, 611, 494 Barnes, R., & Raymond, S. N. 2004, ApJ, 617, 569 (BR04) Bean, J. L., McArthur, B. E., Benedict, G. F., & Armstrong, A. 2008, ApJ, 672, 1202 Bois, E., Kiseleva-Eggleton, L., Rambaux, N., & Pilat-Lohinger, E. 2003, ApJ, 598, 1312 Butler, R. P., et al. 1999, ApJ, 526, 916 Chambers, J. 1999, MNRAS, 304, 793 Chambers, J. E., Wetherill, G. W., & Boss, A. P. 1996, Icarus, 119, 261 Charbonneau, P. 1995, ApJS, 101, 309 Cincotta, P. M., Giordano, C. M., & Simo, C. 2003, Physica D, 182, 151 Cincotta, P. M., & Simó, C. 2000, A&AS, 147, 205 Fischer, D., et al. 2002, ApJ, 564, 1028 Fischer, D. A., et al. 2008, ApJ, 675, 790 Gladman, B. 1993, Icarus, 106, 247 Goździewski, K., Breiter, S., & Borczyk, W. 2008, MNRAS, 383, 989 Goździewski, K., & Maciejewski, A. J. 2001, ApJ, 563, L81 Goździewski, K., & Migaszewski, C. 2006, A&A, 449, 1219 Lin, D. N. C., & Ida, S. 1997, ApJ, 477, 781 Jackson, B., Greenberg, R., & Barnes, R. 2008, ApJ, 678, 1396

Laskar, J. 2000, Phys. Rev. Lett., 84, 3240 Laughlin, G., & Chambers, J. E. 2001, ApJ, 551, L109 Marchal, C., & Bozis, G. 1982, Celest. Mech. Dyn. Astron., 26, 311 Marcy, G. W., et al. 2001a, ApJ, 555, 418 2001b, ApJ, 556, 296 -. 2005, Prog. Theor. Phys. Suppl., 158, 24 Marzari, F., & Weidenschilling, S. 2002, Icarus, 156, 570 Mayor, M., et al. 2004, A&A, 415, 391 Michtchenko, T. A., & Ferraz-Mello, S. 2001a, AJ, 122, 474 2001b, Icarus, 149, 357 Moro-Martín, A., et al. 2007, ApJ, 668, 1165 Naef, D., et al. 2004, A&A, 414, 351 Rasio, F. A., Tout, C. A., Lubow, S. H., & Livio, M. 1996, ApJ, 470, 1187 Raymond, S. N., & Barnes, R. 2005, ApJ, 619, 549 (RB05) . 2008, ApJ, submitted Raymond, S. N., Barnes, R., & Kaib, N. A. 2006, ApJ, 644, 1223 Rivera, E. J., & Lissauer, J. J. 2000, ApJ, 530, 454 Scardigli, F. 2007, Found. Phys., 37, 1278 Varadi, F., Ghil, M., & Kaula, W. M. 1999, Icarus, 139, 286 Vogt, S. S., et al. 2005, ApJ, 632, 638 Weidenschilling, S. J., & Marzari, F. 1996, Nature, 384, 619 Wright, J. T., et al. 2007, ApJ, 657, 533

 $^{^6}$ See http://www.lpl.arizona.edu/~rory/research/xsp/dynamics/ for an up-to-date table of $\beta\text{-values}.$