

The Longevity of Water Ice on Ganymedes and Europas around Migrated Giant Planets

Owen R. Lehmer¹, David C. Catling¹, and Kevin J. Zahnle²

Dept. of Earth and Space Sciences/Astrobiology Program, University of Washington, Seattle, WA, USA; olehmer@gmail.com

NASA Ames Research Center, Moffett Field, CA, USA

Received 2017 February 17; revised 2017 March 14; accepted 2017 March 18; published 2017 April 11

Abstract

The gas giant planets in the Solar System have a retinue of icy moons, and we expect giant exoplanets to have similar satellite systems. If a Jupiter-like planet were to migrate toward its parent star the icy moons orbiting it would evaporate, creating atmospheres and possible habitable surface oceans. Here, we examine how long the surface ice and possible oceans would last before being hydrodynamically lost to space. The hydrodynamic loss rate from the moons is determined, in large part, by the stellar flux available for absorption, which increases as the giant planet and icy moons migrate closer to the star. At some planet—star distance the stellar flux incident on the icy moons becomes so great that they enter a runaway greenhouse state. This runaway greenhouse state rapidly transfers all available surface water to the atmosphere as vapor, where it is easily lost from the small moons. However, for icy moons of Ganymede's size around a Sun-like star we found that surface water (either ice or liquid) can persist indefinitely outside the runaway greenhouse orbital distance. In contrast, the surface water on smaller moons of Europa's size will only persist on timescales greater than 1 Gyr at distances ranging 1.49–0.74 au around a Sun-like star for Bond albedos of 0.2 and 0.8, where the lower albedo becomes relevant if ice melts. Consequently, small moons can lose their icy shells, which would create a torus of H atoms around their host planet that might be detectable in future observations.

Key words: planets and satellites: atmospheres – planets and satellites: oceans

1. Introduction

One of the major results of exoplanet discoveries is that giant planets migrate (Chambers 2009). This was first deduced from hot Jupiters, and although these are found around 0.5%–1% of Sun-like stars (Howard 2013), hot Jupiters are not the only planets to migrate and giant planet migration is likely widespread. Indeed, such migration probably occurred in the early solar system (Tsiganis et al. 2005).

All the giant planets in the solar system have a collection of icy moons. We expect that similar exomoons orbit giant exoplanets and that these moons would likely migrate along with their host planet. If a giant exoplanet were to migrate toward its parent star, icy moons could vaporize, similar to comets approaching the Sun, and develop atmospheres. In addition, they could melt and maintain liquid surfaces as they migrate inwards, which could be potentially habitable environments. Such a moon would have an atmosphere primarily controlled by the vapor equilibrium set by the surface temperature and the rate of hydrodynamic escape to space. As such, the longevity of the water shell and atmosphere will depend primarily on the distance to the host star and the exomoon radius and mass.

Several such bodies exist in the solar system where the atmospheric thickness is determined by vapor equilibrium with a condensed phase, i.e., the Clausius–Clapeyron relation for the relevant volatile. Let us call such atmospheres *Clausius–Clapeyron (C–C) atmospheres*. The N_2 atmospheres on both Triton and Pluto are examples of C–C atmospheres, where the surface vapor pressure is in equilibrium with the N_2 surface ice at the prevailing temperature for each body. The present Martian atmosphere is another C–C atmosphere since the polar CO_2 ice caps at $\sim 148~K$ buffer the atmosphere to $\sim 600~Pa$ surface pressure (Leighton & Murray 1966) (see (Kahn 1985) for an explanation over geologic timescales).

For an icy exomoon migrating toward its parent star, the atmospheric water vapor will be controlled by the availability of surface water and temperature. Very deep ice and icecovered oceans are possible on these moons given that water can account for \sim 5%-40% of the bulk mass of icy moons in the solar system (Schubert et al. 2004). However, the small mass of exomoons and relatively high stellar flux as the exomoon migrates toward the star make water vapor susceptible to escape. Assuming exomoons are of comparable size to the moons found in the solar system, this study looks at the end-member case of how rapidly a pure water vapor atmosphere would be lost hydrodynamically during exomoon migration. The migration of exomoons is essential if icy moons of Ganymede's size are to retain their surface water for more than 1 Gyr in the habitable zone of a Sun-like star. If a Ganymede-like icy moon formed in the habitable zone of a star (or migrated there shortly after formation) the high XUV flux from the young star could rapidly erode its atmosphere (Heller et al. 2015; Lammer et al. 2014). Therefore, this study looks at the longevity of surface water on icy moons that migrate toward their host star after this period of intense XUV-driven hydrodynamic escape.

Hydrodynamic escape is a form of pressure-driven thermal escape where the upper levels of an atmosphere become heated and expand rapidly, accelerate through the speed of sound, and escape to space *en masse* (Hunten 1990). An important process in atmospheric evolution, hydrodynamic escape likely occurred during the formation of the terrestrial atmospheres (Tolstikhin & O'Nions 1994; Pepin 1997; Kramers & Tolstikhin 2006; Kuramoto et al. 2013). Moreover, hydrodynamic escape has been observed on exoplanets such as the gas giant HD 209458b, which orbits a Sun-like star at 0.05 au and has hot H atoms beyond its Roche lobe, presumably deposited there by hydrodynamic escape (Vidal-Madjar et al. 2004; Linsky et al. 2010). The closer a body is to its parent star, the more effective

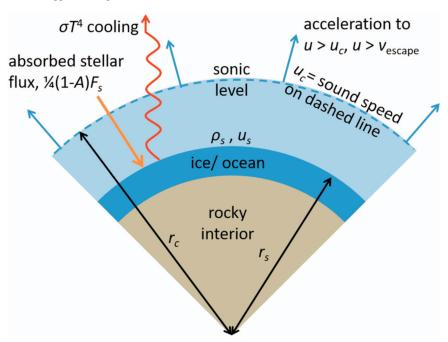


Figure 1. Conceptual visualization of the 1D hydrodynamic escape model. The incoming absorbed stellar flux, given by $1/4(1-A)F_s$, heats the exomoon surface, for Bond albedo A and stellar flux F_s . The exomoon will remain in thermal equilibrium by evaporating water vapor, losing mass via hydrodynamic escape, and radiating in the thermal infrared. The thermal infrared radiation is given by σT^4 (σ is the Stefan–Boltzmann constant, T is the surface temperature) in a blackbody approximation. The outward radial flow velocity, u, increases monotonically until it surpasses the isothermal speed of sound, u_c , at the critical radius, r_c , where the gas is still collisional. Beyond the sonic level, u continues to rise and soon surpasses the escape velocity v_{escape} . The exomoon surface is at radius r_s with atmospheric near-surface density ρ_c and outward radial surface velocity u_s . See Equation (2) for the global energy balance.

the hydrodynamic escape, and the smaller the body, the more easily an atmosphere is lost (e.g., Zahnle & Catling 2017).

The longevity of an atmosphere and icy shell will depend primarily on temperature, set in large part by the stellar flux available for absorption. As an ice covered exomoon moves toward its parent star, heating will cause more water vapor to enter the atmosphere, hastening the loss rate. In addition, this water vapor will provide a greenhouse effect, further warming the moon. At a certain exomoon–star distance, the water vapor atmosphere will impose a runaway greenhouse limit on the outgoing thermal infrared (IR) flux from the exomoon. If the absorbed stellar flux exceeds this limit, the exomoon surface will heat rapidly until all available water is in the atmosphere as vapor. This limit represents the distance at which all surface water will be transferred to the atmosphere where it will be rapidly lost.

2. Methods

We consider three cases of hydrodynamic escape: (2.1) an isothermal atmosphere where the atmospheric temperature is set by incoming stellar flux and equal to the effective temperature; (2.2) a vapor saturated atmosphere where the temperature and humidity profiles of the entire atmosphere are dictated by the C–C relation; and (2.3) an isothermal atmosphere similar to (2.1), but the surface temperature, and the isothermal atmospheric temperature, are increased from the effective temperature by the total greenhouse warming of the water vapor atmosphere. We chose the isothermal and C–C cases because they present upper and lower limits on the rates of hydrodynamic escape, respectively, as described below. Figure 1 provides a conceptual picture of the model.

For a pure water vapor atmosphere around a Sun-like star, an isothermal atmosphere at the effective temperature represents

the greatest possible temperature at the top of the atmosphere to drive hydrodynamic escape. Water vapor radiates in the IR more efficiently than it absorbs sunlight, so the radiative-convective temperature for a pure water vapor atmosphere will be lower (Pierrehumbert 2010; Robinson & Catling 2012). As such, the isothermal atmospheric approximation provides an upper bound on the atmospheric loss rate. In contrast, the lowest possible temperature to drive hydrodynamic escape is the saturated case, where the temperature and pressure at all heights are set by the C–C relation, which is defined by

$$T(P) = \frac{T_0}{1 - \ln(P/P_0)(RT_0/L_v)} \tag{1}$$

for reference temperature T_0 at reference pressure P_0 , where R is the universal molar gas constant, and L_ν is the latent heat of vaporization for water (e.g., Pierrehumbert 2010). The surface temperature is assumed to be in equilibrium with the incoming stellar flux, cooling associated with mass loss via hydrodynamic escape and latent heat of evaporation. If the temperature were to decrease with altitude faster than the C–C relationship, the water vapor would condense out resulting in a C–C curve that, when extrapolated, would result in a surface temperature no longer in equilibrium with incoming stellar flux and escape. Therefore, the hydrodynamic loss rate of a pure water vapor atmosphere is bounded by the isothermal and saturated cases, which we will now consider in turn.

2.1. Isothermal Case

In the blackbody approximation, radiative cooling is given by σT^4 at isothermal temperature T, allowing a straightforward formulation of escape versus radiative cooling. As such, the first order global energy balance for an icy exomoon is between

incoming stellar flux versus the energy flux lost to vaporizing the water, lifting molecules out of the gravity well, and radiative cooling, i.e.,

$$\frac{1}{4}(1-A)F_s = \underbrace{\left(\frac{GM}{r_s} + L_v\right)\rho_s u_s}_{\text{mass loss flux}} + \underbrace{\sigma T^4}_{\text{radiative cooling}}.$$
 (2)

Here, F_s is the incoming solar flux available for absorption, A is the Bond albedo, σ is the Stefan–Boltzmann constant, r_s is the surface radius where the atmospheric density is ρ_s , such that $\rho_s u_s$ is the mass flux given an outward radial flow velocity at the surface u_s , G is the gravitational constant, and M is the mass of the exomoon.

In addition to the C–C relationship (Equation (1)), three equations are needed to derive the steady state, hydrodynamic atmospheric loss in the isothermal approximation (e.g., Catling & Kasting 2017, Ch. 5). The first is steady state mass continuity, given by

$$\frac{\partial}{\partial r}(r^2\rho u) = 0\tag{3}$$

where r is the radial distance from the planet's center, u is the outward radial flow velocity, and ρ is the atmospheric density. Steady state momentum conservation is expressed as

$$u\frac{\partial u}{\partial r} + \frac{1}{\rho}\frac{\partial p}{\partial r} = g \tag{4}$$

with gravity $g = -GM/r^2$ and pressure p. Finally, the equation for energy balance is given by Equation (2). Combining Equations (1)–(4) an analytic expression for the isothermal atmospheric mass loss rate in kg s⁻¹ is given by (see Appendix A for the derivation):

$$\dot{M} = \pi \rho_s \frac{G^2}{u_0^3} M^2 \exp\left[\frac{3}{2} - \frac{G}{u_0^2} \left(\frac{3}{4\pi \rho_m}\right)^{-\frac{1}{3}} M^{\frac{2}{3}}\right]$$
 (5)

where u_0 is the isothermal sound speed given by $u_0^2 = kT/m$ with Boltzmann constant k and mean molecular weight m, and ρ_m is the mean density of the exomoon (assumed 2 g cm⁻³). The atmospheric surface density, ρ_s , is set the by C–C equation for the saturation vapor pressure of water at the prevailing temperature.

For time averaged mass loss rate, \overline{M} , the lifetime of the exomoon surface water is given by

$$\tau_{\text{Water}} = \frac{M_{\text{Water}}}{\bar{M}}.$$
 (6)

For an upper limit, we assume the total mass of water present on the exomoon surface, M_{Water} , is 40% of the bulk mass. However, even if 5% water were used (the lower limit for Europa (Schubert et al. 2004)), from Equation (6) we can see that it would translate to a change in τ_{Water} by a factor of 8, compared to 40% water. From Equation (5) we see that \dot{M} , and hence τ_{Water} , has an exponential dependence on mass, so we would anticipate that the difference between 5% and 40% water is not the major factor determining τ_{Water} , which is borne out by our results. In addition, if substantial water vapor is lost the bulk density of the moon, ρ_m may increase over time. However, from Equation (5) we see that the exponential term scales as

 $-\rho_m^{1/3}M^{2/3}$ with $M^{2/3}$ largely determining the loss rate, so the sensitivity to ρ_m is small.

It is important to note that in Equation (5) we have assumed the mass loss rate, \dot{M} , is sufficiently small that energy balance is dominated by radiative loss. This is indeed the case for exomoons of interest in this paper, where the low temperature water vapor atmospheres last for more than 1 Gyr. The surface pressures are well below $\sim 500 \, \mathrm{Pa}$ until the runaway greenhouse limit is reached. For bodies with rapid hydrodynamic escape the numerical approach defined in Appendix A is appropriate.

2.2. Saturated Temperature Profile Case

The saturated case is derived from the same equations as the isothermal case (Equations (1)–(4)) but temperature is allowed to change with altitude. The temperature at the critical point at radius r_c in Figure 1 (where the isothermal sound speed u_0 equals the radial escape speed) is set such that numerically integrating Equations (1)–(4) from the critical point to the surface will result in a surface temperature equivalent to that in equilibrium with incoming solar flux taking into account the evaporative cooling (see Appendix A for details). Once the critical temperature is known the radial outflow velocity is readily calculated, and thus the mass loss rate.

2.3. Isothermal Case with Greenhouse Effect Considered

In Case (2.1) we let the isothermal atmospheric temperature be set by just the incoming stellar flux and thus be equal to the effective temperature. However, for a thick water vapor atmosphere the surface will be heated by the greenhouse effect of the overlying atmosphere. In this case, we still used an isothermal atmosphere approximation but increased the atmospheric temperature by the total greenhouse warming of the atmosphere at the surface. The larger isothermal atmospheric temperature under this regime will increase the hydrodynamic loss rate compared to Case (2.1).

To account for the atmospheric greenhouse effect, we used a gray, radiative, plane-parallel approximation where the total gray atmospheric optical depth in the thermal infrared at the surface is given by

$$\tau = \frac{\kappa_{\text{ref}} P^2}{2gP_{\text{ref}}} \tag{7}$$

for mass absorption coefficient κ_{ref} , at pressure P_{ref} and surface pressure P, where pressure broadening causes the P^2 dependency of the optical depth (Catling & Kasting 2017). Here we used $\kappa_{\rm ref} = 0.05 \, \rm m^2 \, kg^{-1}$ and $P_{\rm ref} = 10^4 \, \rm Pa$ (from Catling & Kasting 2017, Ch. 13). Having $\tau \propto P^2$ in Equation (7) is appropriate for thick atmospheres, which is the case when the runway greenhouse limit is approached. For thin atmospheres, $\tau \propto P$ is appropriate (Catling & Kasting 2017). In this study, the surface pressures are in the lowpressure regime (less than ~500 Pa) until the runaway limit is reached. However, the difference between $\tau \propto P^2$ and $\tau \propto P$ in Equation (7) is small at such low pressures where the total greenhouse warming is less than a few K until the runaway limit is reached. Setting $\tau \propto P$ for such low-pressure moons in Equation (7) has a negligible impact on the calculated mass loss rate, so we approximate the optical depth of all atmospheres in this study with $\tau \propto P^2$. Once the total optical depth of the

atmosphere is known from Equation (7), the first order global energy balance is given by (see Appendix B for derivation)

$$\frac{1}{4}(1-A)F_s\left(1+\frac{\tau}{2}\right) = \left(\frac{GM}{r_s} + L_v\right)\rho_s u_s + \sigma T_s^4 \tag{8}$$

and from Equations (3) and (4) we derived an expression for $\rho_s u_s$ (see Appendix A)

$$\rho_s u_s = \rho_s u_0 \left(\frac{r_c}{r_s} \right)^2 \exp \left[-\frac{1}{2} + \frac{GM}{u_0^2} \left(\frac{1}{r_c} - \frac{1}{r_s} \right) \right]. \tag{9}$$

Equations (1), (7)–(9) were solved simultaneously to find T and u_s , with ρ_s being given by the ideal gas law. The mass loss rate is then calculated by

$$\dot{M} = 4\pi \rho_{\rm s} u_{\rm s} r_{\rm s}^2 \tag{10}$$

Using Equation (10), the time averaged loss rate is calculated and surface water lifetime is then obtained via Equation (6).

It is possible that no physically meaningful solution exists to Equations (1), (7)–(9). When the initial surface temperature, and therefore surface pressure, is large (above ~260 K for this model), the optical depth given by Equation (7) will be significant. This will cause an increase in surface temperature, further increasing the surface pressure and thus the optical depth of the atmosphere. The positive feedback between temperature, pressure, and optical depth will cause Equations (1), (7)–(9) to have no valid solution if the initial surface temperature, set by the incoming stellar flux, is large. The exomoon–star distance where this positive feedback results in no solution is the runaway greenhouse limit, and it is akin the runaway limit found by Ingersoll (1969).

For all three model scenarios, we considered a pure water vapor atmosphere above a surface water reservoir. We looked at icy exomoons with masses ranging from 0.005 to 0.04 Earth masses between 0.9 and 2.0 au from a Sun-like star. This mass range includes bodies slightly smaller than Europa (0.008 $M_{\rm Earth}$), and slightly larger than Ganymede (0.025 $M_{\rm Earth}$). We set the Bond albedo to 0.2 for each run. We chose a Bond albedo of 0.2 for two reasons, the first is that it approximately represents the lower bound for icy moon Bond albedos in the solar system (Buratti 1991; Howett et al. 2010). In addition, a Bond albedo of 0.2 approximates the albedo of open ocean with partial cloud cover (Leconte et al. 2013; Goldblatt 2015). Should an icy moon form surface oceans, the 0.2 Bond albedo gives us the best representation when calculating water longevity.

3. Results

For each body in the range of masses and distances considered, we calculated the time averaged mass loss rate, \bar{M} , using a time step of 10^4 years. With the water content of each world assumed to be 40% of the bulk mass, the water lifetime, τ_{Water} , was then calculated via Equation (6). The results of these calculations are shown in Figure 2.

Figure 2 shows contours of τ_{Water} as a function of stellar distance and escape velocity, which is defined as

$$v_{\rm esc} = \left(\frac{2GM}{r_{\rm s}}\right)^{1/2}.\tag{11}$$

The runaway greenhouse star–exomoon distance is shown with red contours on each plot in Figure 2. From Figure 2(A) we can

see that, in the analytic model, water on a Ganymede-like exomoon (with an escape velocity of $\sim 2.74 \, \mathrm{km \, s^{-1}}$) would persist indefinitely at a distance beyond the runaway limit. However, the ice on a Europa sized moon would only survive for timescales greater than 1 Gyr beyond ~ 1.5 au. Given that the isothermal and saturated cases represent the upper and lower bounds on escape rate, the true solution is likely somewhere between the two plots (Figures 2(A) and (B)).

In Figure 2(C), the impact of the water vapor greenhouse effect was considered. Under the radiative model, the greenhouse effect of a pure water vapor atmosphere contributes a few kelvin of warming. However, if the body receives sufficient stellar warming, a runaway occurs. With a pure water vapor atmosphere, the surface never rises above the freezing point of water without entering a runaway greenhouse. But if clouds were to increase the albedo, a world with a liquid water surface may exist with a marginally stable surface temperature up to 275 K (Goldblatt et al. 2013). However, such a world may be transient and easily swing to either a snowball via the ice–albedo feedback, or a runaway greenhouse state (Goldblatt et al. 2013).

4. Discussion

The closely packed lifetime lines in Figure 2 result from a strong dependence on escape velocity and therefore on mass. From Equations (5) and (6), with all the constants stripped away, we see that there is an exponential relationship between ocean lifetime and mass, if the mean density of the moon is held constant, given by

$$\tau_{\text{Water}} \propto \frac{1}{M} \exp\left[M^{2/3}\right].$$
 (12)

For constant density, $\bar{\rho}$, the escape velocity from Equation (11) is $v_{\rm esc} = (8/3\pi G r_s^2 \bar{\rho})^{1/2} \propto r_s$, so implicit in Equation (12), $M \propto v_{\rm esc}^3$ so $\tau_{\rm Water} \propto v_{\rm esc}^{-3} \exp(v_{\rm esc}^2)$. This strong exponential dependence on $v_{\rm esc}^2$ can be seen in Figure 2 in both the isothermal and saturated cases. There is a threshold mass region below which surface water is transient, while moons with masses above this region will last for billions of years. Ganymede sized moons will persist indefinitely beyond the star–exomoon distance of the runaway limit.

If a gas giant planet possessed rapidly evaporating icy moons, future observations may be able to detect them. The escaped H from water would form a torus in the orbit of the moon that may produce detectable scattering in the Ly α . However, for young, migrating planets this H torus may be indistinguishable from captured nebular H before it dissipates. This degeneracy could be addressed by observing aging gas giant planets that are just entering the habitable zone as the host star brightens over time. As a Jupiter-like planet enters the habitable zone around an aging star, hydrogen is unlikely to escape from the planet. Indeed, if we assume a Jupiter-like planet at 0.9 au around a Sun-like star has an exobase temperature of 1500 K then, following Sánchez-Lavega (2011), the thermal loss of hydrogen via Jeans' escape from such a planet will be $\sim 10^{-37}$ kg s⁻¹. This is ~ 40 orders of magnitude less than the loss rate from icy moons at the same orbital distance so any observed H torus may be an indication of evaporating moons. Icy moons around such a planet are of particular interest because they may provide habitable surface

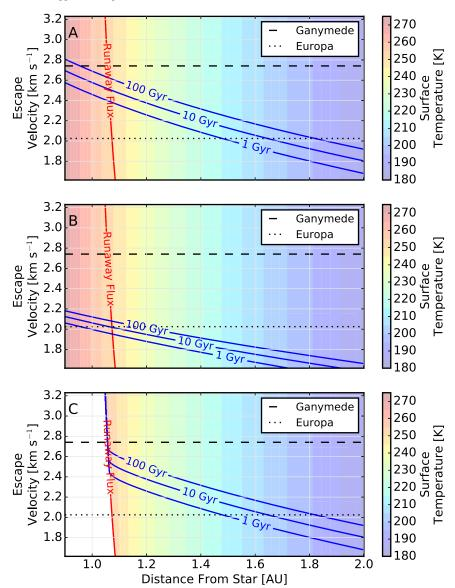


Figure 2. For all three plots, the red curve represents the *Runaway Flux* where the icy moon will be close enough to the star that a runaway greenhouse occurs. The blue curves represent contours of surface water lifetime (plotted in Gyr). The surface temperatures of the moons are shown by the colored background. In plots A and B, the surface temperature corresponds to the effective temperature. In plot C, the colored background shows the surface temperature, beyond the runaway limit distance, accounting for the effect of the water vapor greenhouse. Comparing the surface temperatures in plot C to those in A and B, the water vapor greenhouse is negligible except very close to the runaway limit distance. The rate of hydrodynamic escape depends on both the mass and radius of the exomoon; as such we plot escape velocity vs. distance to incorporate both parameters. Plot A shows the isothermal analytic model (Section 2.1) based on Equation (5). Plot B shows the saturated case where the atmosphere was assumed to follow the Clausius—Clapeyron equation and was saturated from the surface to the critical radius for escape dependent on the chosen albedo. If the albedo were to be increased from the chosen value of 0.2, the effect would be a linear decrease in absorbed flux. This would shift the runaway limit and the contours of ocean lifetime closer to the host star. For a Ganymede sized moon with a Bond albedo of 0.2 (shown here), 0.4, and 0.8 the runaway limit occurs at 1.05, 0.91, and 0.52 au respectively.

conditions for hundreds of millions to billions of years, depending on the stellar type (Ramirez & Kaltenegger 2016). As the host star brightens the smallest icy moons in the habitable zone would rapidly evaporate, producing the H torus, while more massive moons could retain their surface water for billions of years.

A similar torus-producing process occurs for Io, where a plasma torus around Jupiter contains sulfur and oxygen lost by the moon that are trapped by Jupiter's magnetic field lines (Yoshioka et al. 2011). Also, O atoms may linger around the icy exomoons, analogous to the O_2 -rich collisional atmosphere of Callisto (Cunningham et al. 2015) and could possibly escape the moon to form a torus similar to the escaped H. A second,

heavier component in the exomoon's atmosphere, such as oxygen, would generally act to lower the rate of escape and water loss. However, a more sophisticated model than presented here is required to study escape from a multi-component atmosphere.

5. Conclusion

Planetary migration is likely a common phenomenon throughout planetary systems (Tsiganis et al. 2005). In addition, all the large planets in the solar system have a retinue of icy moons and gas giant exoplanets may have similar icy moons. Inward migration by a gas giant would subject its icy

moons to increased stellar heating. Like a comet entering the inner solar system, the moons could evaporate and create atmospheres.

The longevity of such an atmosphere depends strongly on the distance from the host star, and the mass and radius of the exomoon. The smaller the star–exomoon distance, the warmer the icy exomoon will become. As an icy exomoon approaches a distance of ~ 1.1 au around a Sun-like star it will enter a runaway greenhouse state when the surface melts. However, this cutoff is dependent on the albedo of the moon, which was set to 0.2 in this paper. Increasing the albedo will allow stable surface conditions at closer orbital distances before the runaway state is achieved. The high temperatures from a runaway state will drive rapid hydrodynamic escape and erode the water from the exomoon on very short timescales.

If the exomoon sits beyond this runaway limit the surface water may persist much longer. Beyond the star–exomoon distance of the runaway limit, there is an exponential relationship between mass and water longevity. For an icy moon of Ganymede's size around a Sun-like star, surface waters will likely persist indefinitely. Large moons of this size will maintain their atmospheres for long periods in the habitable zone and could potentially maintain a liquid surface for timescales greater than 1 Gyr. Thus, such moons could be habitable. However, an icy moon of Europa's size would evaporate rapidly at \sim 1.1 au around a Sun-like star, and only beyond \sim 1.5 au would surface water (as ice) on a Europa sized moon last for more than 1 Gyr.

O.R.L., D.C.C., and K.J.Z. were supported by NASA Planetary Atmospheres grant NNX14AJ45G awarded to DCC. We would like the thank Tyler D. Robinson, for insightful comments and suggestions on this study.

Appendix A Derivation of Isothermal and Saturated Hydrodynamic Escape Models

A.1. Isothermal Model

The three key equations for hydrodynamic escape—continuity, momentum, and energy—can be written generally (e.g., multiple species, etc. Koskinen et al. 2013) but we will use a simplified spherically symmetric model with constant mean molecular mass (see Chapter 5 in Catling & Kasting 2017 for a more complete discussion of the topic). We assume the atmospheric density and atmospheric flow velocity only change in the radial direction. As such, the derivatives for mass continuity and momentum conservation are complete. Under these assumptions, the time-dependent and steady-state continuity and mass conservation equations are as follows. Continuity is given by:

$$\frac{\partial \rho}{\partial t} = -\frac{1}{r^2} \frac{d}{dr} (r^2 \rho u)$$
, steady state: $\frac{d}{dr} (r^2 \rho u) = 0$ (13)

where ρ is the mass density, r is the radial distance from the planet's center, and u is the atmospheric flow velocity. Momentum conservation is given by:

$$\frac{\partial(\rho u)}{\partial t} = -\rho u \frac{du}{dr} - \frac{dp}{dr} + \rho g,$$
steady state: $u \frac{du}{dr} + \frac{1}{\rho} \frac{dp}{dr} = g$ (14)

where p is pressure, and g is gravity.

If we assume an isothermal atmosphere, we can relate pressure and density with the isothermal sound speed

$$u_0^2 = \frac{kT}{m} \tag{15}$$

where k is the Boltzmann constant, T is the isothermal temperature, and m is the mean molecular mass of the atmosphere. From the ideal gas law

$$p = \rho u_0^2. \tag{16}$$

Integrating Equation (13) in the steady state, we get the mass escape rate per steradian of $r^2\rho u$, which, when combined with Equations (13) and (14), gives an expression for the isothermal planetary wind from a body with mass M:

$$(u^2 - u_0^2) \frac{1}{u} \frac{du}{dr} = \frac{2u_0^2}{r} + g,$$
or $(u^2 - u_0^2) \frac{1}{u} \frac{du}{dr} = \frac{2u_0^2}{r} - \frac{GM}{r^2}$ (17)

Equation (17) is analogous to Parker's solar wind equation. For a strongly bound atmosphere at some critical distance from the planet's surface, the right-hand side of Equation (17) reaches zero, indicating that either the flow reaches the speed of sound or $(du/dr)_c = 0$. The subsonic solution, $(du/dr)_c = 0$, requires a finite background pressure that inhibits escape, so we will focus on the transonic solution where $u^2 = u_0^2$. The transonic solution has du/dr > 0 at all times and is consistent with a strongly bound atmosphere at the surface and zero pressure at infinity.

The critical distance r_c occurs in Equation (17) when $u^2 = u_0^2$ which gives us:

$$0 = \frac{2u_0^2}{r_c} - \frac{GM}{r_c^2}. (18)$$

Solving for r_c in Equation (18) we find

$$r_c = \frac{GM}{2u_0^2}. (19)$$

If we integrate Equation (17) from the surface radius r_s to r_c and ignore the u^2 term near the surface, where it is negligible for bodies of interest in this study, we get the equation:

$$\rho_s u_s = \rho_s u_0 \left(\frac{r_c}{r_s}\right)^2 \exp\left[-\frac{1}{2} + \frac{GM}{u_0^2} \left(\frac{1}{r_c} - \frac{1}{r_s}\right)\right]. \tag{20}$$

As the radial distance from the moon increases the mass flux, ρu (in kg m⁻² s⁻¹), decreases. The steady state continuity given by Equation (13), when integrated gives $4\pi r^2 \rho u = C$ where the constant of integration C is just the total rate of mass loss (in kg s⁻¹) through a spherical surface. As r goes to infinity, ρu goes to 0 since $\rho u \propto 1/r^2$. Therefore, the outflowing wind loses kinetic energy as $r \to \infty$. Thus, the energy flux required to drive the escaping mass flux is given by the energy required to remove the mass flux from the gravity well of the moon, $\rho_s u_s GM/r_s$.

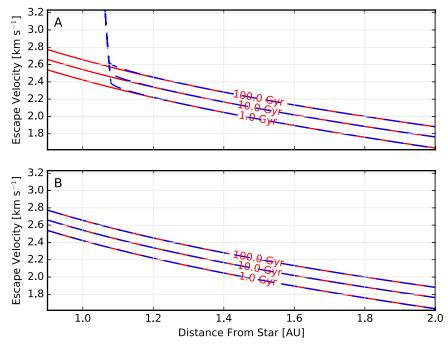


Figure 3. Contours of surface water lifetime comparing the analytic model given by Equation (5), shown in red, and the numerical approach where T and u_s are solved for simultaneously, shown in dashed blue contours. Plot A shows the analytic model, which does not consider the greenhouse effect, plotted with the numerical model taking into account the greenhouse effect of water vapor as derived in Appendix B. Both models produce identical results until the runaway limit is approached and the numerical model asymptotes along the limit. Plot B shows the analytic and numerical models as well; however, the greenhouse effect is neglected in the numerical model for this plot. In this case, both methods produce identical results, as expected, for slowly evaporating bodies with surface water lasting more than 1 Gyr.

A first-order global energy balance between insolation and cooling via mass loss is then given by:

$$\frac{1}{4}(1-A)F_{s} = \underbrace{\left(\frac{GM}{r_{s}} + L_{v}\right)\rho_{s}u_{s}}_{\text{absorbed stellar flux}} + \underbrace{\sigma T^{4}}_{\text{radiative cooling}}$$
(21)

where A is the Bond albedo, F_s is the incident stellar flux, and σ is the Stefan–Boltzmann constant. The escape flux is given by $\rho_s u_s$ and is multiplied by the energy required for that flux to escape the planet. The energy includes a gravitational potential energy term, and the latent heat of vaporization L_v (for this model $L_v = 2.5 \times 10^6 \, \mathrm{J \, kg^{-1}}$). In Equation (21) we assume the atmosphere is transparent to both shortwave and infrared radiation.

Equations (20) and (21) can be solved simultaneously for the two unknowns u_s and T. Once solved, we can calculate the total escaping mass rate by:

$$\dot{M} = 4\pi \rho_{\rm s} u_{\rm s} r_{\rm s}^2 \tag{22}$$

with ρ_s being calculated from $\rho_s = P_s/u_0^2$ with surface pressure P_s . We calculate surface pressure with Equation (1) for a C–C atmosphere given the surface temperature of water, where reference parameters are at the triple point: $P_0 = 611.73 \, \text{Pa}$, $T_0 = 273.16 \, \text{K}$. For our model, we only consider water worlds with pure H_2O atmospheres, so estimating the surface density from the saturation vapor pressure is valid (Adams et al. 2008). We refer to this approach, where Equations (20) and (21) are solved numerically, as the Numerical Model.

For the slowly evaporating moons of interest in this study, those with surface water lasting more than 1 Gyr, the escape is so slow that it does not appreciably cool the moon. Thus, an analytic model can be derived by neglecting the mass loss flux

cooling term in Equation (21). With the simplified Equation (21) our isothermal temperature is simply calculated from incoming stellar flux. And, from our assumption that the exomoons have an average bulk density of 2 g cm⁻³, we can calculate the surface radius $r_s = (3M/(4\pi\rho_{\rm exomoon}))^{1/3}$. Substituting these two equations into Equation (20) we find that

$$u_s = u_0 \frac{r_c^2}{r_s^2} \exp\left[\frac{3}{2} - \frac{G}{u_0^2} \left(\frac{3}{4\pi \rho_{\text{exomoon}}}\right)^{\frac{-1}{3}} M^{2/3}\right].$$
 (23)

By plugging Equation (23) into Equation (22), we get the analytic expression for the mass loss due to hydrodynamic escape given in Equation (5).

Calculating u_s in this manner assumes the temperature in our energy balance equation is a constant and set solely by the incoming stellar flux and the emitted thermal flux from the surface. For the low temperature bodies (<273 K) we are interested in for this study, Equation (23) gives identical results as the previously defined numerical model until the runaway limit is approached. See Figure 3 for a comparison.

A.2. Saturated Model

We also modeled hydrodynamic escape from a non-isothermal atmosphere, the saturated case. To model escape in the saturated case we start with Equations (13)–(16). Instead of using Equation (1) to relate temperature and pressure, we will approximate the Clausius–Clapeyron relation with an expression similar to Tentens' formula, given by

$$p = p_w \exp\left(-T_w/T\right) \tag{24}$$

for reference temperature T_w and pressure p_w . A reasonable approximation for 250 < T < 400 K over water takes T_w = 5200 K and p_w = 1.13 × 10⁶ bar. A very good approximation

for 150 < T < 273 K over ice takes $T_w = 6140$ K and $p_w = 3.53 \times 10^7$ bar. From Wexler (1977), whose expression we have approximated, the simple exponential fit is likely good to within a few percent for the temperatures in our model. This simplified expression is desirable because we want to work with an analytic expression for dT/dr.

We can eliminate p from Equation (14) using Equations (15) and (16), giving us

$$u\frac{du}{dr} + \frac{u_0^2}{\rho}\frac{d\rho}{dr} + \frac{u_0^2}{T}\frac{dT}{dr} = -\frac{GM}{r^2}.$$
 (25)

We use Equation (24) to express dT/dr in terms of $d\rho/dr$

$$\frac{u_0^2}{\rho} \frac{d\rho}{dr} = \left(\frac{T_w - T}{T}\right) \frac{u_0^2}{T} \frac{dT}{dr}$$
 (26)

and Equation (13) eliminates $d\rho/dr$ in terms of du/dr giving us our saturated wind equation

$$\left(u - \frac{u_0^2}{u} \left(\frac{T_w}{T_w - T}\right)\right) \frac{du}{dr} = \frac{2u_0^2}{r} \left(\frac{T_w}{T_w - T}\right) - \frac{GM}{r^2}$$
 (27)

or equivalently as an expression for du/dr

$$\frac{1}{u}\frac{du}{dr} = \frac{N}{D} = \frac{(2u_0^2/r)(T_w/(T_w - T)) - GM/r^2}{u^2 - u_0^2(T_w/(T_w - T))}$$
(28)

where the numerator N(r, T) is

$$N = \frac{2u_0^2}{r} \left(\frac{T_w}{T_w - T} \right) - \frac{GM}{r^2}$$
 (29)

and the denominator D(r, T, u) is

$$D = u^2 - u_0^2 \left(\frac{T_w}{T_w - T}\right). {30}$$

Equation (28) is the form we will use to numerically integrate u(r). Equation (27) can be written equivalently as

$$D\frac{1}{u}\frac{du}{dr} = N. (31)$$

Recall from the isothermal case that, for hydrodynamic escape from a strongly bound atmosphere, du/dr > 0. Near the surface of the moon the numerator, N(r, T), will be negative as the gravity term will dominate given that our atmosphere is strongly bound. At some distance r_c the $2u_0^2/r$ term will equal the force of gravity, so N(r, T) = 0 at r_c . Since N(r, T) = 0 and du/dr > 0, from Equation (31), D(r, T, u) = 0 at r_c as well. At the critical point, $N_c = 0$ provides a simple relation between T_c and T_c

$$r_c = \frac{GMm(T_w - T_c)}{2kT_cT_w}. (32)$$

Similarly, $D_c = 0$ relates u_c and T_c by

$$u_c^2 = (u_0^2)_c \left(\frac{T_w}{T_w - T_c}\right) = \frac{GM}{2r_c^3}.$$
 (33)

The transonic solution is obtained by numerically integrating Equation (28) from the critical point to the surface. The first step is to solve for $(du/dr)_c$ at the critical point. This is

obtained from Equation (28) by using L'Hopital's rule.

$$\frac{1}{u_c} \left(\frac{du}{dr} \right)_c = \frac{N_c}{D_c} = \frac{0}{0} = \frac{(dN/dr)_c}{(dD/dr)_c}.$$
 (34)

The numerator becomes

$$\left(\frac{dN}{dr}\right)_{c} = \frac{GM}{r_{c}^{3}} - \frac{4(u_{0}^{2})_{c}}{r_{c}^{2}} \frac{T_{w}^{2}T_{c}}{(T_{w} - T_{c})^{3}} - \frac{2(u_{0}^{2})_{c}}{r_{c}} \frac{T_{w}^{2}T_{c}}{(T_{w} - T_{c})^{3}} \frac{1}{u_{c}} \left(\frac{du}{dr}\right)_{c}$$
(35)

and the denominator becomes

$$\left(\frac{dD}{dr}\right)_{c} = \left(2 + \frac{T_{w}T_{c}}{(T_{w} - T_{c})^{2}}\right)u_{c}\left(\frac{du}{dr}\right) + \frac{2u_{c}^{2}}{r_{c}^{2}}\frac{T_{w}T_{c}}{(T_{w} - T_{c})^{2}}.$$
(36)

If we let $x \equiv u_c^{-1}(du/dr)_c$, simplify Equation (35) to replace GM/r_c with Equation (33), and divide out the common factor u_c^2 , then Equation (34) can be written as the quadratic equation

$$\left(2 + \frac{T_w T_c}{(T_w - T_c)^2}\right) x^2 + \frac{4}{r_c} \frac{T_w T_c}{(T_w - T_c)^2} x + \frac{4}{r_c^2} \frac{T_w T_c}{(T_w - T_c)^2} - \frac{2}{r_c^2} = 0.$$
(37)

The positive root of this equation corresponds to the accelerating flow at the critical point.

To find the mass flux loss, the first step is to guess an initial temperature at the critical point, T_c . Given T_c , we know u_c^2 , p_c is given from Equation (24), and ρ_c is given by the ideal gas law. From Equations (32) and (33), we get r_c and u_c respectively, which allows us to solve Equation (37) for the critical slope $(du/dr)_c$. Density can then be found at the new point from continuity, $\rho u r^2 = \rho_c u_c r_c^2$. Given ρ , we can solve for T and P from Equation (24) with the help of the ideal gas equation. This integration proceeds to the surface. The guess for T_c is adjusted numerically until the desired surface temperature (in balance with incoming stellar flux and mass loss given by Equation (21)) is achieved. Once the correct values are found, Equation (22) will give the mass loss rate.

For both isothermal and non-isothermal models, the surface temperature is assumed to be set by the incident solar flux averaged over time and hemisphere, which is given by Equation (2) for a rapidly rotating body. The isothermal case represents the warmest possible atmosphere neglecting greenhouse effects under the case of hydrodynamic escape. The non-isothermal case represents a minimum possible temperature for a water vapor atmosphere at r_c since it is saturated at all points based on the surface temperature set from the solar flux. These two models represent the extremes of atmospheric temperature profiles for a water vapor atmosphere, with the real solution likely somewhere between them.

Appendix B Derivation of Surface Temperature Accounting for Greenhouse Effect and Hydrodynamic Escape

We would like to calculate the total surface warming due to the greenhouse effect of a water vapor atmosphere considering the energy absorbed to drive atmospheric expansion and escape throughout the atmosphere. We start with the greenhouse effect of a hydrostatic atmosphere, then adapt the equation for a hydrodynamic atmosphere. We assume the atmosphere is transparent to shortwave radiation. From Catling & Kasting (2017), for a moon with a gray, radiative, hydrostatic atmosphere, the energy balance at the surface is given by

$$\sigma T_{\rm s}^4 = F_{\rm net} (1 + \tau/2) \tag{38}$$

where τ is the total thermal infrared optical depth of the atmosphere at the surface, σ is the Stefan–Boltzmann constant, and T_s is the surface temperature. The time-averaged, hemispherically-averaged flux incident on the moon is given by $F_{\rm net} = (1-A)F_s/4$ for Bond albedo A, and incident stellar flux F_s .

In our model, we are concerned with moons in the hydrodynamic regime where water vapor is lifted from the surface of the moon and accelerates upward until it escapes to space. The total energy required to remove a mass flux of water vapor from the moon's surface is given by

$$\frac{GM}{r_s}\rho_s u_s \tag{39}$$

for surface radius r_s . In Equation (39) M is the mass of the moon, G is the gravitational constant, u_s is the radial outflow velocity of the atmosphere at the surface, and ρ_s is the atmospheric density at the surface, such that $\rho_s u_s$ is the mass flux [kg m⁻² s⁻¹].

In the hydrodynamic atmospheres of interest in this study, the energy flux needed to remove the atmosphere, given by Equation (39), must come from the stellar radiation and the thermal IR flux. That is, it must come from the $F_{\text{net}}(1 + \tau/2)$ energy input term in Equation (38). As such, the energy balance at the surface will then be given by

$$\sigma T_s^4 = F_{\text{net}} (1 + \tau/2) - \frac{GM}{r_s} \rho_s u_s$$
 (40)

in the hydrodynamic regime. We also account for the energy required to vaporize the water mass flux at the surface, given by $L_{\nu} \rho_s u_s$ for latent heat of vaporization L_{ν} . Subtracting $L_{\nu} \rho_s u_s$ from the right-hand side of Equation (40) and reorganizing the terms, we find the following energy balance of input and

output:

$$\frac{1}{4}(1-A)F_s\left(1+\frac{\tau}{2}\right) = \left(\frac{GM}{r_s} + L_v\right)\rho_s u_s + \sigma T_s^4. \tag{41}$$

Equation (41) is the global energy balance at the surface for an icy moon with the greenhouse effect considered under the hydrodynamic regime. It can be compared with Equation (2) in the main text where we assumed an atmosphere that was optically thin in the thermal infrared.

References

Adams, E. R., Seager, S., & Elkins-Tanton, L. 2008, ApJ, 673, 1160 Buratti, B. J. 1991, Icar, 92, 312

Catling, D. C., & Kasting, J. F. 2017, Atmospheric Evolution on Inhabited and Lifeless Worlds (New York: Cambridge Univ. Press)

Chambers, J. E. 2009, AREPS, 37, 321

Cunningham, N. J., Spencer, J. R., Feldman, P. D., et al. 2015, Icar, 254, 178 Goldblatt, C. 2015, AsBio, 15, 362

Goldblatt, C., Robinson, T. D., Zahnle, K. J., & Crisp, D. 2013, NatGe, 6, 661 Heller, R., Marleau, G.-D., & Pudritz, R. E. 2015, A&A, 579, L4

Howard, A. W. 2013, Sci, 340, 572

Howett, C. J. A., Spencer, J. R., & Pearl, J. 2010, Icar, 206, 573

Hunten, M. 1990, Icar, 85, 20

Ingersoll, A. 1969, JAtS, 26, 1191

Kahn, R. 1985, Icar, 62, 15

Koskinen, T. T., Harris, M. J., Yelle, R. V., & Lavvas, P. 2013, Icar, 226, 1678

Kramers, J. D., & Tolstikhin, I. N. 2006, GeCoA, 70, A336

Kuramoto, K., Umemoto, T., & Ishiwatari, M. 2013, E&PSL, 375, 312 Lammer, H., Schiefer, S.-C., Juvan, I., et al. 2014, OLEB, 44, 239

Leconte, J., Forget, F., Charnay, B., Wordsworth, R., & Pottier, A. 2013, Natur, 504, 268

Leighton, R. B., & Murray, B. C. 1966, Sci, 153, 8

Linsky, J. L., Yang, H., France, K., et al. 2010, ApJ, 717, 1291

Pepin, R. O. 1997, Icar, 126, 8

Pierrehumbert, R. T. 2010, Principles of Planetary Climate (Cambridge: Cambridge Univ. Press)

Ramirez, R. M., & Kaltenegger, L. 2016, ApJ, 823, 6

Robinson, T. D., & Catling, D. C. 2012, ApJ, 757, 104

Sánchez-Lavega, A. 2011, An Introduction to Planetary Atmospheres (Boca Raton, FL: Taylor Francis Group)

Schubert, G., Anderson, J. D., Spohn, T., & McKinnon, W. 2004, in Jupiter:
 The Planet, Satellites and Magnetosphere, ed. F. Bagenal, T. Dowling, & W. McKinnon (Cambridge: Cambridge Univ. Press), 281

Tolstikhin, I., & O'Nions, R. K. 1994, ChGeo, 115, 6

Tsiganis, K., Gomes, R., Morbidelli, A., & Levison, H. F. 2005, Natur, 435, 459

Vidal-Madjar, A., Désert, J.-M., Lecavelier des Etangs, A., et al. 2004, ApJL, 604, L69

Wexler, A. 1977, JRNBA, 81A, 16

Yoshioka, K., Yoshikawa, I., Tsuchiya, F., Kagitani, M., & Murakami, G. 2011, JGRA, 116, A09204

Zahnle, K. J., & Catling, D. C. 2017, arXiv:1702.03386